Bascom Palmer Eye Institute[®]| University of Miami Health System

VOLUME XXXIII ISSUE 2 DECEMBER 2014

Advancing Cataract Surgery

Attacking Macular Degeneration

New 3-D Eye

RGBA 2547 TGT 42 LGM 00

IT III

TEL HAVE

N20 G22 00H

Ref. of

Bascom Palmer Eye Institute's mission is to enhance the quality of life by improving sight, preventing blindness and advancing ophthalmic knowledge through compassionate patient care and innovative vision research.



Innovation in Cataract Surgery

Femtosecond laser-assisted cataract surgery provides surgeons an exciting new option to potentially improve patient outcomes and safety.



RESEARCH

Conquering Macular Degeneration 12

3-D Printer Makes Eye 16

Glaucoma Research 17





Faculty Expands 18

Awards and Honors 20

Profiles in Philanthropy 23

Events 34

Breaking Ground 36



Eduardo C. Alfonso, M.D.

Kathleen and Stanley J. Glaser Chair in Ophthalmology, Chairman, Bascom Palmer Eye Institute

Stanley H. Arkin Chairman, Board of Governors,

Editor Marla Bercuson Director of Business Operations

Anne Bates Leach Eye Hospital

Bascom Palmer Eye Institute Anne Bates Leach Eye Hospital Miami

900 NW 17th Street Miami, Florida 33136 305-326-6000 Toll free in USA 800-329-7000

Palm Beach Gardens

7101 Fairway Drive Palm Beach Gardens, Florida 33418 561-515-1500

Naples

311 9th Street North Naples, Florida 34102 239-659-3937

Plantation

8100 SW 10th Street Plantation, Florida 33324 954-465-2700

24-Hour Emergency

305-326-6170

Patient Appointments 305-243-2020 Toll free in USA 888-845-0002

bascompalmer.org

Images is produced by Bascom Palmer Eye Institute of the University of Miami Health System with support of the George C. Brosius Endowment Fund.

Images is published biannually and is available free upon request. If you do not wish to receive further marketing communications from the University of Miami Medical Programs, please send your request either by email to the following email address: medoptout@med.miami.edu or mail your request to Office of HIPAA Privacy and Security, P.O. Box 019132 (M-879), Miami, Florida 33101. Be sure to include the following information: Request for Marketing Opt Out, name, address, phone number, and email address. Only complete requests can be processed. You may receive additional communications during the processing of your request. Dear Friends and Colleagues:

With new discoveries and medical advances in ophthalmology, this has been an exciting year for Bascom Palmer. Our physician-scientists are involved in clinical trials using gene therapy, retinal chips, genomics and stem cell therapy, and studying genetic mapping of cancers to better target treatment. Our researchers are also conducting laboratory studies on the molecular basis of degenerative diseases of the eyes that hopefully will lead to new clinical treatments.

This issue of *Images* highlights Bascom Palmer's corneal specialists, who use a powerful array of advanced laser tools as well as traditional

surgical techniques to restore vision in complex cataract cases. Our Institute's scientists and clinical researchers – who have been in the forefront of laser technology for decades – continue to push the frontiers of technology, and we continue to improve the surgical treatment of cataracts, retinal detachments, glaucoma and other diseases.

Without question, Bascom Palmer's most important resource is our clinical and research faculty, who are truly exceptional in their fields. Their intelligence and experience, combined with an unyielding commitment to improve sight and prevent blindness, provides the foundation for Bascom Palmer's exceptional patient care, as evidenced by our 11th consecutive #1 U.S. ranking in ophthalmology by U.S. News & World Report.



Rest assured, we will not stand on our laurels. We will continue to grow and improve. For example, we launched **MyUHealthChart.com**, an electronic medical record system that brings a patient's medical history into one secure online system, empowering our doctors to respond quickly and effectively to the patient's clinical needs.

As we welcome the New Year, I would like to send best wishes for your health and happiness and thank you for your support.

Sincerely,

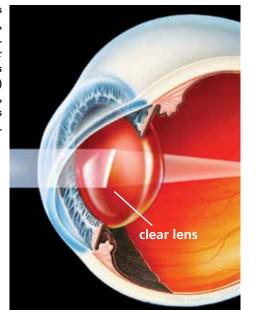
hands alfomo

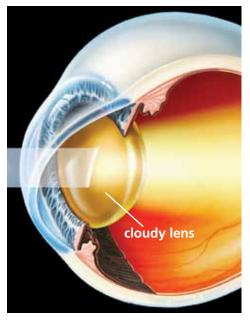
Eduardo C. Alfonso, M.D. Kathleen and Stanley J. Glaser Chair in Ophthalmology Chairman, Bascom Palmer Eye Institute

Leadership in Complex Cataract

Femtosecond lasers provide new options for Bascom Palmer ophthalmologists.

The normal, clear lens (left) provides clear, focused vision. Age, injury, or other factors can cause this lens to become a cataract (right) which blurs, dims, discolors, and clouds one's vision.





"We use the laser that is best for the patient, based upon his or her specific eye condition." Thanks to a remarkable collaboration of Bascom Palmer's faculty and alumni, cataract patients around the world today have new treatment options for impaired vision. The development of laser-assisted procedures – made possible by an innovative team of ophthalmologists with strong ties to Bascom Palmer – may be the most significant advancement in cataract surgery in half a century.



Dr. William Culbertson

A decade ago, William W. Culbertson, M.D., professor of ophthalmology, director of the cornea and refractive surgery services, and the Lou Higgins Distinguished Chair in Ophthalmology, recognized the potential capabilities of extending the use of lasers. He knew that the ultrashort pulses of the femtosecond laser were effective for making corneal incisions for Lasik vision-correction surgery, and felt a similar approach would help cataract patients.

Culbertson met with retinal surgeon Mark Blumenkranz, M.D., a member of the Bascom Palmer faculty in the early 1980s and chairman of ophthalmology at Stanford University. "Mark had teamed up with several physicists and scientists at Stanford to automate the placement of laser energy to treat another vision-damaging condition called diabetic retinopathy," said Culbertson. "That work laid the groundwork for applying lasers to cataract surgery."

Culbertson directed the medical advisory board for OptiMedica, Blumenkranz's California company, which developed the Catalys precision laser system. The team conducted clinical trials in the Dominican Republic, where Culbertson spent three years fine-tuning the technology with another Bascom Palmer alumnus, Juan F. Batlle, M.D., chairman of ophthalmology at the Elias Santana Hospital and Medical Director of Centro Laser in Santo Domingo. This pioneering work by Culbertson and his colleagues was published in 2010 in the prestigious journal Science.

OptiMedica received approval from the U.S. Food and Drug Administration and the European Union, and Bascom Palmer purchased its Catalys femtosecond laser in 2012. Since then, Abbott has acquired OptiMedica, while other manufacturers have introduced their own femtosecond lasers. In addition to the Catalys, Bascom Palmer has LenSx (Alcon), Victus (Bausch & Lomb) and LensAR cataract lasers.

"The machines operate somewhat differently from each other," said Culbertson. "That allows our doctors to use the laser that is best for the patient, based upon his or her specific eye condition."



WHAT IS A CATARACT?

A cataract occurs when the lens in the eye becomes cloudy and hard. Cataracts can develop from normal aging, from an eye injury, from previous eye surgery or certain medications. Cataracts may cause blurred or dulled vision, sensitivity to light and glare, or ghost images. If the cataract changes vision so much that it interferes with daily life, the cataract may need to be removed. Surgery is the only way to remove a cataract. Without surgery, vision probably will not improve and may continue to get worse.

EARLY SIGNS OF CATARACTS

- Blurred or cloudy vision
- Things do not look clear and bright
- Frequent changes in eyeglass or contact lens prescriptions
- Night glare and hazy vision
- Colors that seem to fade

An ophthalmologist must determine if these symptoms are really caused by a cataract or by some other eye problem that may need treatment.

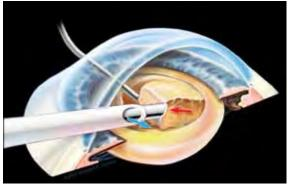
A common form of vision loss

Cataracts develop as part of the aging process, so everyone is at risk eventually. By age 75, about 70 percent of people will have cataracts. Cataracts are the leading cause of blindness in the world, according to Prevent Blindness America, which estimates that 30 million Americans age 40 and older will have cataracts by the year 2020. Children, adolescents and younger adults can also develop cataracts due to injuries, disease or congenital conditions.

But cataracts most often occur in adults in their 50s and 60s, when the lens slowly becomes cloudy and people begin to notice a loss in their vision. In most people, the vision loss is relatively slow and ophthalmologists can monitor the patient's condition until it reaches a point where surgery is necessary.

"Over time, the nucleus of the lens tends to harden and expand in the center," said Terrence P. O'Brien, M.D., professor of ophthal-

mology, Charlotte Breyer Rodgers Distinguished Chair in Ophthalmology, and director of the refractive surgery service at Bascom Palmer Eye Institute at Palm Beach Gardens. "However, every patient is different. Some types of cataracts remain relatively soft and spongy, while others continue hardening with age. We recently removed cataracts in a 102-year-old patient whose lenses seemed to be as hard as a redwood tree."

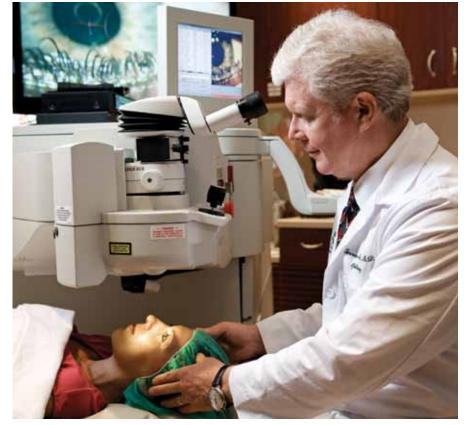


Ultrasonic sound waves from a very small probe are used to break up the cataract and remove it from the eye. This is called phacoemulsification.

Traditional procedures

With traditional "phacoemulsification" cataract surgery, an ophthalmologist uses a tiny diamondtipped or metal blade to open the capsule in the front of the eye that holds the cloudy, scarred or darkened lens. Then the surgeon removes the lens with the blade or inserts a phaco probe that uses ultrasound energy to break up the hardened lens and "vacuums" out the smaller pieces.

Finally, the surgeon implants an artificial intraocular lens (IOL) to restore vision and closes the capsule surrounding the new lens, usually using a "self-seal" method so no stitches are needed. One of the keys to successful surgery is avoiding damage to the thin layer of tissue of the capsule,



Dr. Terrence O'Brien



Dr. Kendall Donaldson

because it must hold the new lens in the proper position for clear vision.

Traditional cataract surgery is a well-established procedure that produces good vision outcomes in most patients, although it does not correct other problems, such as glaucoma or macular degeneration. Many cataract patients still need to wear glasses after surgery for near or distance vision or to correct astigmatism.

Advances in surgery

Today, Bascom Palmer's cataract and corneal specialists use a powerful array of advanced laser tools as well as traditional surgical techniques to restore vision in complex cataract cases. In addition, the Institute's scientists and clinical researchers – who have been in the forefront of laser technology for decades – continue to push the frontiers in laser-assisted surgical procedures.

"Cataract surgery is a life-changing experience," says Carol L. Karp, M.D., professor of ophthalmology. "Being able to remove a cloudy lens and implant a clear lens that can correct other vision problems at the same time brings a huge improvement in a patient's quality of life. While regular cataract surgery works beautifully to improve vision, the ability to use highly precise lasers can take these surgical procedures to a higher level." For Bascom Palmer cataract patients like Karen Strouse, the availability of laser-assisted procedures has made a big difference in treatment options. For most of her life, Strouse took good vision for granted. But a shadow came into her life around the time she turned 45. "I realized that I could no longer thread a needle and I also began to have trouble reading," said Strouse, a retired management consultant who lives in Broward County. "I had never worn glasses and wanted to find out what was going on with my eves."

Strouse made an appointment with an optometrist, who told her she had cataracts, a condition that leads to diminished, blurred or distorted vision when the lens of the eye thickens and becomes cloudy or dark. She began wearing a contact lens to compensate, but as her vision became increasingly blurred through the years, she wanted to find a better solution, and contacted Bascom Palmer Eye Institute.

Kendall E. Donaldson, M.D., M.S., associate professor of clinical ophthalmology and medical director of Bascom Palmer at Plantation, recommended cataract surgery using the femtosecond laser to soften the hard natural lens cataract before it is removed and replaced with a new artificial lens designed to restore normal vision.



Dr. Carol Karp

"Cataract surgery is a life-changing experience. Being able to remove a cloudy lens and implant a clear lens that can correct other vision problems at the same time brings a huge improvement in a patient's quality of life."

– Carol L. Karp, M.D.

"She did both eye operations two years ago and it was a very smooth, painless process," Strouse said. "Best of all, the results were terrific. Now I can surf the Web on my tablet and have no problem reading even small, compressed letters. I can clearly see objects that are far away as well."

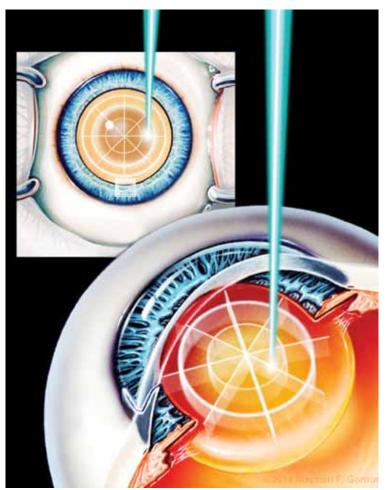
Using the femtosecond lasers

With laser-assisted cataract surgery, the first step of the process involves creating a threedimensional diagram of the front of the eye using optical coherence tomography (OCT), a sophisticated imaging system. "Our OCT scans provide very precise results, making it easier to create a customized plan for each eye," said Donaldson. "They help us determine the location, depth and angle of the corneal incisions."

Next, the femtosecond laser uses that data to make tiny, precisely configured incisions in the cornea. "This is a relatively quick, comfortable, minimally invasive addition to traditional cataract surgery that provides our patients with increased precision and safety for their cataract surgery, " added Donaldson.

One of the key benefits for patients is that the laser can place those incisions in a pattern to decrease astigmatism more precisely than can be done by hand, according to Karp. "Since the main reason for cataract surgery is to improve vision, being able to minimize the need for glasses after the procedure is the icing on the cake," she said.

Next, pulses of high-energy from the laser are used to soften a hardened cataract, making it easier for the surgeon to remove the internal contents of the lens capsule. "Less ultrasound energy is needed to break up the lens, which is a clear



In addition to creating precise incisions, the computer-controlled femtosecond laser assists in fragmenting the cataract, for potentially easier and safer removal by an ultrasonic probe.

advantage for patients whose corneas have been damaged," Culbertson said. "There is also less inflammation inside the eye, which usually means a faster recovery process."

Because the laser process is less disruptive to the lens capsule, it is easier for the surgeon to insert the new intraocular lens in the ideal position. Culbertson said the placement of the lens is extremely important for long-term positive results.

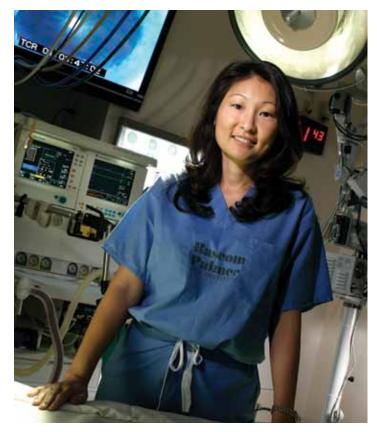
Finally, the laser can be programmed to make its initial incisions in an interlocking or "zigzag" manner so that the cataract incision can seal itself after surgery for a quicker patient recovery.


"It's like sewing a hem on a pair of pants," said Sonia Yoo, M.D., professor of ophthalmology. "If you have a really good seamstress, you'll probably get a good hem, possibly better than with a sewing machine. But with the machine, it's going to be consistent and will be the same every time." Not all cataract patients need laser-assisted surgery. O'Brien says the procedure is most helpful in patients with hard and thick cataracts that are difficult to soften and extract. "Most cataracts in children and younger adults remain relatively soft," he added. "In these cases, we typically use traditional surgical methods."

Treating traumatic injuries

Cataracts can occur in patients of all ages as a result of disease or traumatic injuries that leave scar tissue on the lens. Because there can also be damage to the eye's underlying structures, surgery can be highly challenging, according to James Banta, M.D., associate professor of clinical ophthalmology.

"There are many variables that come into play when there is damage to the lens, the iris or the natural support system of the lens," says Banta.





Dr. James Banta

"In these cases a cataract replacement surgery might take much longer than normal."

Banta recently treated a 17-year-old girl who was hit in the eye with a bungee cord, resulting in bleeding, swelling, a torn iris and a severe cataract. "We had to wait until she had recovered from the acute injuries before we could proceed with surgery," he said. "First, we had to break the scar tissue that had formed between the iris and the lens just to access the cataract. After removing the mature cataract, we placed a special ring in the capsule so it would support the artificial lens in a normal position. Finally, we reconstructed her iris with sutures, reshaping her pupil for a more natural look."

Banta also treats patients with nontraumatic conditions that can lead to severe weakness in the support system of the lens, namely pseudoexfoliation and retinitis pigmentosa . "Some of these

Dr. Sonia Yoo

patients also have weakened fibers supporting the capsule," he said. "In these patients we might need to suture the lens in place or place the lens in an entirely different position in front of the iris."

Culbertson notes that about 10 percent of cataract patients have a condition called pseudoexfoliation syndrome that doesn't affect vision but results in loose attachments to the cornea. "Being able to do more of the surgical procedure without touching the cornea or moving the lens is a big advantage for these patients," he said.

Laser-assisted cataract surgery is also beneficial for patients with Fuchs' dystrophy or other disorders that damage the cellular layer on the back of the lens. "Being able to break up and remove the cataract with minimal energy helps to avoid damage to that vulnerable cell layer," Culbertson said.

Summing up the advantages in trauma cases, Karp says, "The femtosecond laser offers patients major benefits when the corneal tissues are weak from disease or injury. It's a kinder, gentler form of cataract surgery."

Correcting distance vision


One of the clear benefits of laser-assisted cataract surgery is being able to correct distance vision and some types of astigmatism. "We can get similar outcomes to Lasik surgery, allowing us to achieve two goals – removal of the cataract and improvements to a patient's near and far vision," said Donaldson. "Not all patients achieve 20/20 vision, but the improvements can be dramatic."

To correct astigmatism, a form of distorted vision, the femtosecond laser can be programmed to make incisions that give the cornea a more normal shape. This procedure, called astigmatic keratotomy, can also be done during traditional cataract surgery. "Our laser platform can make a 'flap in the cornea' just as it does in Lasik surgery," said O'Brien. "We have found that the process works very well."

After monitoring patient outcomes, O'Brien said the laser-assisted procedure may be more effective in reducing astigmatism than other approaches. "We have also been able to correct lower amounts of astigmatism than in the past, and our patients are very satisfied with the results."

Addressing the Challenge of Visual Accommodation

For the past 35 years, Bascom Palmer's Jean-Marie Parel has been wrestling with the problem of visual accommodation: the ability of the eye to adjust its focal length and maintain near or distance vision in people whose lenses become more rigid with age.



WHAT IS VISION LIKE WITH CATARACTS?



Normal vision



Dulled or yellowed vision



Blurring or dimming



Distortion or ghost images

Nearsightedness, farsightedness and astigmatism can also be corrected through the artificial lenses placed in the eyes. In the past, a patient typically would be given monofocal lenses that provide clear vision at one distance only. That means glasses or contacts would still be required for reading or for distance vision.

Today, there are multiple options in terms of these intraocular lenses (IOLs), according to Yoo. For example, one eye could be fitted with a lens for distance vision and the other eye with a lens for near vision. After a period of adjustment, many patients are able to coordinate their eyes to focus on objects both near and far. Another option is toric lenses that correct for astigmatism while providing some type of distance vision.

"We discuss these lens options with all our cataract patients to see what they prefer," said Yoo. "Our patients have more choices in IOLs than ever before."

Continued on page 11



"When most people reach the 40s, their eyes start losing the ability to focus on near objects – a condition called presbyopia – and eventually they require reading glasses," said Parel, IngETS-G, Ph.D., FARVO, the Henri and Flore Lesieur Chair in Ophthalmology and director of the Ophthalmic Biophysics Center (OBC) at Bascom Palmer. "The hardening of the crystalline lens with age is thought to be responsible for this loss in reading ability."

In 1979, Parel began studying an approach to cataract surgery called "Phaco-Ersatz" that involved removing the cataract, implanting an artificial lens and refilling the surrounding lens capsule with biocompatible clear gel. He published a landmark paper on this approach, "Phaco-Ersatz: cataract surgery designed to preserve accommodation," with co-author Edward W.D. Norton, M.D., Bascom Palmer's founding chairman,.

"Our team at the OBC was able to show that this technique restored accommodation with results that were later confirmed by other investigators," said Parel.

In 1996, Parel hosted Professor Brien Holden from the University of New South Wales in Sydney, Australia, and the two researchers began their long collaboration on this issue. In 2001, they co-authored a chapter, "Accommodating Intraocular Lenses and Lens Refilling to Restore Accommodation," in the textbook Intraocular Lenses in Cataract and Refractive Surgery. In that chapter, they wrote, "Recent studies have shown that accommodation can be preserved using lens-refilling techniques. New technical developments have greatly improved the success rate of endocapsular surgery."

Since then, Parel and the OBC team have continued to study the dynamic biomechanical and optical properties of young and aged lenses to design advanced polymer implants to replace intraocular lenses, and to further improve the techniques for restoring accommodation in cataract patients.

"Our latest achievements include improvements in the surgery, instrumentation and polymeric substances, as well as using real-time 3-D imaging to measure accommodation in patients," said Parel. "Restoring accommodation is a major challenge but we are continuing to make progress toward that goal."

A 'Miracle' Cataract Surgery

"Dr. Perez is a miracle worker and I would love to shout it from the rooftops! He is a remarkable ophthalmologist, a can-do professional, and a principled courageous healer."

— Martha Bushore-Fallis, M.D.

Martha Bushore-Fallis, M.D., never thought she would see again. The retired pediatrician from Clearwater, Florida. had developed dense cataracts in both eyes. But because she was also allergic to silicone – which lines the inside of IV tubes used during surgery – several leading U.S. ophthalmology centers turned her down for cataract surgery as they considered her to be a high-risk patient.

Then, Bushore-Fallis was referred to Victor L. Perez, M.D., professor of ophthalmology, microbiology and immunology, Walter G. Ross Chair in Ophthalmic Research, and director of the ocular surface center at Bascom Palmer. He stepped forward and succeeded in removing her cataracts in a highly complex surgery.

For Bushore-Fallis, the cataract surgery brought a 20-year history of vision problems to a successful conclusion. In the 1990s, she underwent radial keratotomy surgery in Atlanta to correct myopia (nearsightedness) and astigmatism. Over the next 15 years, she gradually developed thick cataracts that took away her ability to see much more than vague patterns of color.

At the same time, she was wrestling with an autoimmune condition called antiphospholipid syndrome, that can lead to inflammation of the arteries and veins, blood clots and other vascular problems. "It's a painful and dangerous condition," she said. "I would receive monthly plasmapheresis treatments to remove the antibodies from the blood, but I still had multiple complications from this disorder."

As if that weren't enough, Bushore-Fallis also developed an allergy to silicone and latex. Because IV tubing is lined with silicone during the manufacturing process, other ophthal-



Dr. Victor Perez

mologists and medical centers were wary about her cataract surgery. "They told me that my condition was too complex to be done on an outpatient basis and too much of a risk to do inpatient with an anesthesiologist," she said.

With her vision continuing to fail, Bushore-Fallis had almost given up hope. Then a friend in West Palm Beach referred her to Perez, who is widely known for his expertise in treating patients with autoimmune disorders. "When I met with him and gave him a summary of my condition, he took a few minutes to gather his thoughts and told me, 'I can do this.' I was surprised, almost beyond belief," she said.

Perez led a surgical team that performed two surgeries – one for each eye – at Jackson Memorial Hospital in conjunction with the surgical and anesthesiology department from Bascom Palmer. "We took a collaborative approach that included an anesthesia team, the operating room staff, and a rheumatologist," said Perez. "As soon as I explained this special and unique situation to the ophthalmic surgical team at Bascom Palmer, Linda Bourinot, R.N., main charge nurse, and Barbara Hidalgo, senior surgical technician, also said, 'We can do this.' We transported Bascom Palmer's specialized equipment to Jackson, where a critical care unit would be close at hand if needed. We also flushed out all the tubes to remove the silicone."

Bushore-Fallis said, "Dr. Perez was so calm that I was able to relax, and everyone took exceptional



care of me." Now, Bushore-Fallis is able to see her children and grandchildren, and enjoy spending time with her 85-year-old husband Jim Fallis, M.D., a retired pediatric surgeon.

Reflecting on the outcome of this complex case Perez said, "It was a very difficult cataract procedure with a high risk of complications, but we planned meticulously for every aspect of her surgery, including her pre-operative preparation and recovery. Her vision is now 20/20 and she is back to enjoying her life. All this was possible thanks to a great team approach between my clinical team, and the anesthesia and nursing teams from Jackson and Bascom Palmer."

"Dr. Perez is a miracle worker and I would love to shout it from the rooftops!" said Bushore-Fallis. "He is a remarkable ophthalmologist, a can-do professional, and a principled courageous healer."

Another grateful patient, Ruth Kibrick, visited Perez after receiving numerous unsuccessful treatments for corneal disease and inflammation. Perez diagnosed her with a corneal viral infection that included a corneal transplant as part of a broad treatment plan. Attributing the success of her procedures to Perez's extensive research in ocular surface disease, Kibrick and her husband made a gift of \$150,000 to establish the **Salomon Minuchin and Ruth Kibrick Ocular Surface Disease Clinical Trial Research Program** that will serve as the think tank for Perez's innovative approach to corneal diseases.

Looking ahead

As laser-assisted cataract surgery evolves, Bascom Palmer's ophthalmologists continue to make important contributions to medical knowledge.

Currently, several comparative studies are underway at the Institute to evaluate the performance of Bascom Palmer's different laser platforms and compare the results with traditional cataract surgery.

"One of the goals is to make the lasers more efficient so there is less energy needed to break up a hardened lens," Donaldson said. "We are also studying the different patterns for fragmenting the lens to see which are most effective."

Donaldson and Yoo were co-authors of a recent study, "Femtosecond Laser–assisted Cataract Surgery" published in the Journal of Cataract & Refractive Surgery by the American Society of Cataract and Refractive Surgery. "Identifying the clinical advantages of femtosecond laser refractive cataract surgery is like shooting at a moving target, as research studies in this hot area of cataract surgery continue to emerge," they said in the article.

Yoo adds that potential advances in laser-assisted surgery may include treating pediatric cataract cases and better correction of astigmatism and presbyopia or blurred reading vision. "We believe lasers are the wave of the future in cataract surgery," she said. "In the next decade, ophthalmologists will take advantage of their evolving capabilities to bring better vision to even the most challenging cataract cases."

To schedule an appointment with a Bascom Palmer specialist, please call 1-888-845-0002 or visit bascompalmer.org.

Attacking Macular Degeneration

Philip J. Rosenfeld, M.D., Ph.D., is an international leader in the fight against age-related macular degeneration (AMD), the most common cause of blindness among people over age 55 years in industrialized countries.



Normal vision

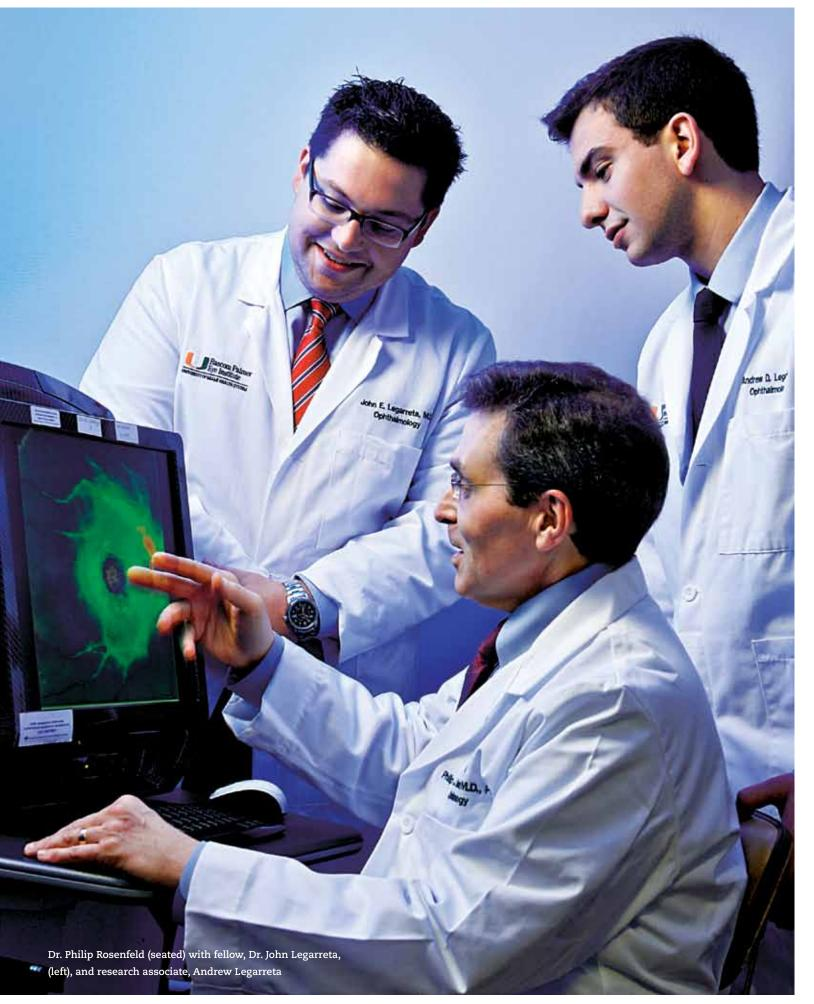


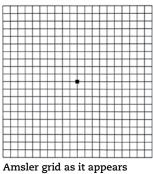
Vision with age-related macular degeneration

A decade ago, Rosenfeld discovered that the cancer-fighting drug Avastin[®] (the brand name for bevacizumab, developed by Genentech), when injected into the eye of a patient with "wet" AMD, inhibited the growth of abnormal blood vessels in the macula and improved vision. He was also the lead investigator in the clinical trials leading to the approval of Lucentis[®] (the brand name for ranibizumab, also developed by Genentech), which is related to Avastin and also improves vision when injected into the eyes of "wet" AMD patients.

Since then, the professor of ophthalmology at Bascom Palmer has been tracking vision outcomes in those patients, as well as studying the more common "dry" form of AMD. He is also enrolling patients in new clinical trials using medications that could slow the progression of the blinding disorder. One of these new drugs is called Lampalizumab[®] (developed by Genentech/Roche).

"Data from earlier trials suggested that intraocular injections of Lampalizumab could slow the progression of dry AMD," said Rosenfeld. "This is the first drug for dry AMD that shows promise. It's given us real hope that a treatment could preserve vision in patients. There are no proven therapies that currently slow dry AMD.





normally

		•													
															L
+	\vdash					-	-								L
+	\vdash			-	-	-	-			-				-	┝
+	+	-				-	-								⊢
+	+	-				-	-					-			H
+	Ħ														t
-	П														Γ
															Γ
															Ľ
															L
															L
+															L
+	H	_	_			2						_		_	┡
+	H	-	-		=	=						-	-	-	┝
+	H	-											-	-	⊢
+	H		-					=	=			-			⊦
+	H	-													t
+	H														t
	П														Г
	П														Г
															Γ
_	_	_			_	_									

Amsler grid as seen with advanced dry AMD

THE AMSLER GRID IS A TOOL TO DIAGNOSE MACULAR DEGENERATION

The simple screening test is used to assess central vision. The patient places the grid – a chart with lines and a dot in the center – in a convenient, well-lighted location, such as a bathroom mirror or refrigerator door. Each morning the patient checks one eye at a time. If the patient notices new areas with a black spot or hole in part of the grid, he or she is advised to contact an ophthalmologist immediately. Rosenfeld said eligible patients with bilateral geographic atrophy may enroll in the Lampalizumab trial at Bascom Palmer's centers in Miami and Palm Beach Gardens. Two out of three patients get the drug while one-third get the placebo. "We understand that everyone who participates in a clinical trial wants to get the experimental drug, and there's a 67 percent chance they will," he said. "However, if they don't participate in the trial, there's a zero percent chance they'll get the drug. If I were a patient with dry AMD, then I would like those odds."

Studying the disease process

A board-certified ophthalmologist and retinal specialist, Rosenfeld began studying macular degeneration in the mid 1990s, drawing on his interest in genetics. In the early 2000s, he had the idea that the anti-cancer drugs that block the growth of blood vessels might help preserve vision in patients with wet AMD – the most advanced form of the disorder.

Rosenfeld found that injections of Avastin were able to block a protein known as vascular endothelial growth factor (VEGF) in the eye and halt the progression of wet AMD in a large majority of patients. Soon afterward, ophthalmologists around the world began using Avastin in their practices as well. Avastin is now the most commonly used drug worldwide for the treatment of wet AMD.

Meanwhile, Rosenfeld began shifting his research to the underlying causes of AMD, seeking to understand the genetic and metabolic factors that drive this progressive disease. AMD typically begins with a loss of central vision in both eyes, and usually affects people age 50 and above. Patients with AMD find it hard to see in dim light situations, and have difficulties driving. The symptoms of AMD can often resemble cataracts, and some patients may have both conditions. "Fewer than 20 percent of AMD patients develop the wet form of the disease, while more than 80 percent lose vision from the underlying dry form," Rosenfeld said. "While we have been successful in stopping rapid vision loss in the wet form, we can see that the underlying dry form of the disease continues to progress."

Today, Rosenfeld is focusing primarily on dry AMD, including studies of geographic atrophy, where portions of the retina no longer capture visual images – a key consideration in the Lampalizumab trial.

"There is generally a long lead time between noticing a loss of vision due to the dry form of AMD and having an impact on one's quality of life," said Rosenfeld. Fortunately, there are common-sense steps that patients can take to slow that progression, such as exercising regularly and eating a healthy diet that's rich in green leafy vegetables. He adds, "If you smoke, you should stop immediately, because that makes your condition worse."

Tracking the progression

Because early-stage AMD is associated with visual abnormalities of the retina, Rosenfeld is using advanced optical imaging technology to identify the disease in patients and track its progression. Those tools include Bascom Palmer's latest "swept source" and "spectral domain" optical coherence tomography instruments.

"This technology gives us the tools to get an accurate assessment of the disease," said Rosenfeld, who has been senior author on numerous scientific papers and book chapters describing the clinical features and disease progression of AMD. Rosenfeld noted that AMD is characterized by the presence of drusen, which are yellow deposits of lipids and proteins that build up under the retinal pigment epithelium (RPE) cells, which are located under the retina.



Dr. Philip Rosenfeld

"Modern ocular imaging technologies enable ophthalmologists to track the volume of the drusen and follow changes in the RPE cells, as well as the photoreceptors in the retina, as the disease progresses," he said. "Being able to quantitatively assess the volume of drusen and areas of atrophy will be valuable in assessing the effects of drugs and cell-based therapies for patients with AMD."

Studying genetics

Rosenfeld believes a combination of genetic and environmental factors is responsible for the development of AMD. "This is clearly a genetic disease, so if a family member had AMD, your risk is higher than average," he said. "But there are many environmental variables, such as diet and smoking, that can affect the severity of the disease."

Laboratory studies indicate that the development of AMD is associated with a key element of the body's autoimmune system – the complement pathway. "This pathway is part of your immune system that protects you against anything foreign, such as invading bacteria," Rosenfeld said. "But genetic research suggests that AMD occurs when there is an overactivation of the complement pathway and even normal tissue is damaged."

That finding suggests that blocking the complement pathway could slow or stop the progression of dry AMD - provided that goal could be achieved without compromising the body's immune system. In 2009-2011, Rosenfeld led a small clinical trial with 60 patients with dry AMD to evaluate the safety of Soliris® (the brand name for eculizumab, developed by Alexion Pharmaceuticals, Inc.), one of those pathway inhibitors. "This was the first trial looking at complement inhibition as a treatment for dry AMD. While we found that the medication was safe to use, it was not effective in slowing AMD," he said. "However, we learned a great deal from this study about how to design better clinical trials in the future."

In the past three years, Rosenfeld has taken part in other early stage clinical trials of complement pathway inhibitors, and more studies are being planned. "I am optimistic about helping AMD patients," he said. "We will see fewer cases of severe macular degeneration in the future because of better awareness, healthier lifestyles and better therapies."

DRY MACULAR DEGENERATION SIGNS AND SYMPTOMS

- Blurry distance and/or reading vision
- Need for increasingly bright light to see up close
- Colors appear less vivid or bright
- Hazy vision
- Difficulty recognizing faces
- Difficulty with night driving
- Blank or blurred spot in your central vision

Dry macular degeneration can affect one or both eyes. You may not notice vision changes if only one eye is affected, as your unaffected eye will compensate for vision loss in the other eye.

WET MACULAR DEGENERATION SIGNS AND SYMPTOMS

 Distorted vision – straight lines will appear bent, crooked or irregular

- Dark gray spots or blank spots in your vision
- Loss of central vision

Size of objects may appear different for each eye

Colors lose their brightness, colors do not look the same for each eye

Wet macular degeneration symptoms usually appear and get worse fairly quickly.

– Courtesy of American Academy of Ophthalmology

For more information about Bascom Palmer's clinical trials, please visit our website at bascompalmer.org/research/clinical-trials.

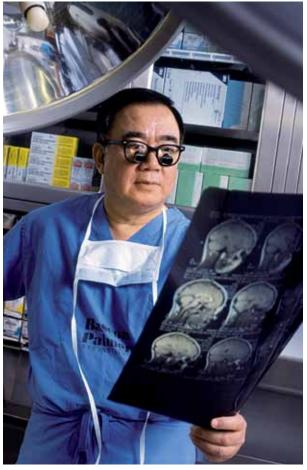
Eye Made By 3-D Printer

A 21-year-old woman received her first eye prosthesis thanks to an innovative project imagined by David T. Tse, M.D., professor of ophthalmology and the Nasser Ibrahim Al-Rashid Chair in Ophthalmic Plastic, Orbital Surgery and Oncology.



Another patient wears a 3-D printer-produced prosthesis on the right eye.

"Hopefully, using this quick and less expensive 3-D printing process, we can make an affordable facial prosthesis for our patient and also help thousands of other people like her." - David T. Tse, M.D.



Dr. David Tse

Tse, an oculoplastic surgeon, has treated the woman who had her eyelid and eye orbit removed as a result of eye cancer, for more than a decade. At the time, her family was unable to afford an artificial eye which could cost \$10,000-\$15,000 and Tse offered to raise donations to help pay for her first prosthesis.

In his quest to develop an inexpensive way to make facial prostheses for eye cancer patients using facial scanning software and 3-D printing, Tse assembled a team of University of Miami researchers, including Landon Grace, Ph.D. and Mauro Fittipaldi, M.S. The team hoped to bring these patients relief by providing a more affordable facial prosthesis. According to the American Cancer Society, more than 2,700 new cases of eye cancer are diagnosed each year in the United States, and the mortality rate is high for the disease. Some patients undergo a lifesaving surgery known as exenteration that involves removing the contents of the eye socket and other tissue.

Tse released his findings at the 2014 annual meeting of the American Academy of Ophthalmology. Researchers developed a process to manufacture facial prostheses in a matter of hours at a fraction of the cost of a traditional prosthesis using topographical scanning and 3-D printing technology. Patients are scanned on the undamaged side of their face using a mobile scanner. The software then creates a mirror image. Along with a scan of the side of the face with the orbital defect, the program can mesh the two scans together to create a 3-D image of the face. The topographical information then goes to a 3-D printer, which translates the data into a mask formed out of injection-molded rubber suffused with colored pigments matching the patient's skin tone.

"Hopefully, using this quick and less expensive 3-D printing process, we can make an affordable facial prosthesis for our patient and also help thousands of other people like her," said Tse.

Glaucoma Research Update

Bascom Palmer's extramural research portfolio for FY 2014 will be \$10.8 million. Currently the Institute has 97 active research grants and contracts. For the eleventh year in a row, Bascom Palmer won a core grant for vision research from the National Eye Institute. This award recognizes the size and scope of the vision research program and supports a number of major instruments and facilities that are important to the research program. To trace the history of Bascom Palmer is to recognize the important role that philanthropy has played. A current focus is in the area of glaucoma.

Donna Mae Balkan Litowitz learned the power of vision and the spirit of charity at a young age in Chicago as she watched her mother help a stranger who had stumbled in the street and broke her glasses. Unable to safely see, Litowitz's mother, Ethel Balkan, went out of her way to walk the distraught woman to



Dr. Alana Grajewski

a doctor. Upon learning that replacing the glasses would be a hardship for the woman, Balkan volunteered to have the glasses repaired or replaced. Litowitz never forgot the impact of her mother's generosity or the importance of vision. It is in this spirit that Litowitz has given \$2 million in honor of her parents, Samuel and Ethel Balkan, to save vision in the most vulnerable: infants and children. Inspired by the



Samuel and Ethel Balkan

work of glaucoma specialist, **Alana Grajewski, M.D.**, the Litowitz gift will fund an integrated care service for children with glaucoma at Bascom Palmer. This international program, to be led by Grajewski, is the first of its kind worldwide. **The Samuel & Ethel Balkan International Pediatric Glaucoma Center** will serve as the hub for treatment and international collaboration on the research and treatment of infants and children with glaucoma.

Bascom Palmer Awarded Department of Defense Grant

Bascom Palmer Eye Institute has been awarded a grant from the Department of Defense (DOD) office of the Congressionally Directed Medical Research Programs and the Clinical and Rehabilitative Medicine Research Program.

The 3-year, \$999,999 grant will focus on members of the military who may get glaucoma as a result of trauma to the eye. Glaucoma is a group of irreversible blinding diseases that steal the sight slowly and progressively without evidence of pain. A large number of active duty military servicemen and veterans with trauma-induced glaucoma are mostly non-responsive to conventional glaucoma medication. Proposed research aims to provide new therapy and therapeutic molecules to lower intraocular pressure for such patients.

The research and DOD grant is possible due to a long-term collaboration between **Sanjoy Bhattacharya, Ph.D.**, a basic researcher; and **Richard K. Lee, M.D.**, **Ph.D.**, a glaucoma specialist and clinician-scientist. Unbiased data derived from characterized clinical samples from Lee's laboratory was a guiding force toward these discoveries.

In addition, **Dr. Noel Ziebarth** from the University of Miami's Department of Biomedical Engineering will contribute expertise in atomic force microscopy. The inception of this project became possible as a result of the mentorship and facilitation of Bascom Palmer neuro-ophthalmologist, **Byron Lam, M.D.**



Drs. Richard Lee and Sanjoy Bhattacharya

FACULTY EXPANSION CONTINUES

Bascom Palmer Eye Institute of the University of Miami Miller School of Medicine is pleased to announce the appointment of seven new faculty members. Bascom Palmer continues its 50-year tradition of having the nation's best and brightest ophthalmologists advancing the practice of ophthalmology through innovation in therapeutics, diagnostics and vision research.



HELEN L. KORNMANN, M.D., PH.D., a glaucoma specialist, joins the faculty as an assistant professor of clinical ophthalmology. Kornmann completed her undergraduate training at the University of California, Los Angeles, summa cum laude, and

was awarded a doctor of medicine degree at Loma Linda University. She was selected for the Eye Specialty Training and Advanced Research program at UCLA, where she earned her doctorate in vision neuroscience. She then completed an ophthalmology residency at the Jules Stein Eye Institute in Los Angeles and a glaucoma fellowship at Bascom Palmer. Her research interests include outcomes and surgical innovations in glaucoma. She is available for consultation at Bascom Palmer in Miami.



H. ELLEN KOO, M.D., joins Bascom Palmer as an assistant professor of ophthalmology. A corneal and external disease specialist, Koo received a bachelor of arts degree from Johns Hopkins University and a doctor of medicine degree from Eastern

Virginia Medical School. She completed an ophthalmology residency at Brown University and a fellowship in corneal and external diseases, anterior segment surgery and refractive surgery at Wilmer Eye Institute at Johns Hopkins University School of Medicine. Her clinical and research interests include cataract surgery, corneal transplantation, Fuchs' dystrophy and keratoconus. She also has an interest in global ophthalmology and cataract missions in the developing world. Koo is available for consultation on corneal and external disease, cataracts and intraocular lens, LASIK, and laser vision correction at Bascom Palmer at Palm Beach Gardens.



LUIS J. HADDOCK, M.D., a

vitreoretinal specialist, joins the faculty as an assistant professor of clinical ophthalmology. Haddock received his bachelor's degree in economics and pre-med, cum laude, from the University of Notre Dame, and was awarded a doctor

of medicine degree from the University of Puerto Rico School of Medicine. He completed an ophthalmology residency at Bascom Palmer and a vitreoretinal fellowship at Massachusetts Eye and Ear Infirmary at Harvard Medical School. His clinical practice is focused on age-related macular degeneration, diabetic retinopathy, retinal detachments and other medical and surgical vitreoretinal pathology. His research interests include using available technology, such as an iPhone, to take fundus photos, and developing techniques and drugs that prevent the development of proliferative vitreoretinopathy after retinal detachments. He is available for consultation at Bascom Palmer in Miami and Palm Beach Gardens.



ARINDEL S. MAHARAJ, M.D.,

PH.D., a glaucoma specialist, joins Bascom Palmer as an assistant professor of clinical ophthalmology. Maharaj received a bachelor of science degree in biochemistry and anthropology, summa cum laude, from the State University of

New York, and was awarded a medical degree and a doctorate from Harvard University. He then completed a residency in ophthalmology at Baylor College of Medicine and a fellowship in glaucoma at Bascom Palmer. His research focuses on clinical investigations on the pathology of glaucoma as well as treatment modalities in glaucoma. Maharaj is available for consultation on glaucoma at Bascom Palmer's locations in Miami, Naples and Palm Beach Gardens.

To schedule an appointment with a Bascom Palmer specialist, please call 1-888-845-0002 or visit bascompalmer.org.



LUIS E. VAZQUEZ, M.D., PH.D.,

joins the faculty as assistant professor of clinical ophthalmology. A glaucoma specialist, Vazquez received a bachelor of science degree in biology, magna cum laude, from the University of Puerto Rico, followed by a doctor-

ate in molecular neurobiology from the California Institute of Technology, where he also completed a postdoctoral research fellowship. He then was awarded his medical degree from Stanford University. Following a residency in ophthalmology at the Doheny Eye Institute at the University of Southern California, Vazquez completed a glaucoma fellowship at Bascom Palmer. His research interests include development of the optic nerve head, neuroprotection of retinal ganglial cells, the role of the immune complement cascade in early glaucomatous damage and regulation of intraocular pressure. Vazquez is available for consultation on glaucoma at Bascom Palmer in Miami.



TRACY M. WRIGHT, M.D., a glaucoma specialist, joins the faculty as an assistant professor of clinical ophthalmology. He received a bachelor of arts degree, cum laude, from Harvard University and was awarded a doctor of medicine degree from Yale University School

of Medicine. He completed a residency in ophthalmology at New York University School of Medicine and a fellowship in glaucoma at Bascom Palmer. Wright's clinical specialties include glaucoma, cataracts and intraocular lens. His research interests include the progression of glaucoma, medical and surgical treatments and imaging. He is available for consultation at Bascom Palmer's locations at Palm Beach Gardens, Miami and Naples.

World Class Research



MARCO RUGGERI, PH.D., a biomedical engineer, joins Bascom Palmer as a research assistant professor of ophthalmology. His research at Bascom Palmer's Ophthalmic Biophysics Center includes the development of new ophthalmic imaging technologies,

primarily based upon optical coherence tomography (OCT) for in vivo imaging and biometry of the eye. His work supports corneal, cataract, glaucoma and retinal diseases as well as diagnosis of retinal diseases in children. Ruggeri works closely with Bascom Palmer's clinicians to develop advanced imaging technology and applications that can have a direct impact on patient care. He received a master of science degree in electrical engineering from the Università degli Studi di Modena e Reggio Emilia in Italy, and a doctorate of philosophy in biomedical engineering from the University of Miami.



DANIEL PELAEZ, PH.D., joins Bascom Palmer as a research assistant professor of ophthalmology. His research subjects include neurodegenerative diseases, endogenous repair mechanisms and stem cell biology. During his career, he has applied bioengineer-

ing principles to the field of stem cells and regenerative medicine in hopes of translating basic science research observations to clinical practice. An expert in stem cell biology, tissue culture, biomaterials and translational studies, his research focuses on injuries to the optic nerve, stem cell therapies for orbital tumors, and limbal cell transplantation for corneal and external diseases. Pelaez was awarded a bachelor of science degree in biomedical/medical engineering from Tulane University. He then received a master of science degree and a doctorate of philosophy degree in biomedical/medical engineering from the University of Miami.

Awards and Honors

Bascom Palmer ranked #1 11 years in a row

For the eleventh consecutive year, Bascom Palmer Eye Institute has been ranked the nation's best in ophthalmology by U.S. News & World Report.



Bascom Palmer has received the #1 ranking 13 times and has been one of the top-two ranked eye hospitals in the country since the annual rankings began 25 years ago.

"We are honored to be recognized as the leader in the life-changing and dynamic field of ophthalmology. It is our privilege to deliver exceptional patient care, cutting-edge research and the finest medical education possible," says Eduardo C. Alfonso, M.D., Bascom Palmer's chairman.

Bascom Palmer has long been at the forefront of innovation in ophthalmology, advancing the research that leads to better clinical care and improved patient outcomes. The Bascom Palmer team is recognized as an international leader in every subspecialty in ophthalmology. Faculty and staff have made notable contributions in the fields of macular degeneration, retinal surgery, glaucoma, infections and inflammations, corneal surgery, Lasik, cataract surgery, neuro-ophthalmology, plastic surgery, pediatric eye disease and cancers of the eye.

THE MOST INFLUENTIAL PEOPLE IN OPHTHALMOLOGY

Congratulations to: EDUARDO C. ALFONSO, M.D. PHILIP J. ROSENFELD, M.D., PH.D.

CARMEN A. PULIAFITO, M.D., M.B.A.

for being named to "The Power List," the world's 100 most influentional people in ophthalmology. The survey was published in The Ophthalmologist.





Dr. Eduardo Alfonso

Dr. Philip Rosenfeld



Dr Carmen Puliafito

PROFESSORS NAMED

Bascom Palmer is pleased to announce that four faculty members were recently promoted to the rank of professors of ophthalmology:

AUDINA M. BERROCAL, M.D. VICTOR L. PEREZ, M.D. VALERY I. SHESTAPALOV, PH.D.

SANJOY K. BHATTACHARYA, PH.D.

Bhattacharya was recently inducted into the IRON ARROW SOCIETY, the highest attainable honor at the University of Miami.

FACULTY NAMED NATION'S BEST

Thirty-six Bascom Palmer Eye Institute physicians are included in America's Top Doctors or Best Doctors in America. Physicians included in these lists are selected by their peers throughout the country for their medical experience and skill. The inclusion of faculty members on these notable lists is another indicator of the extraordinary quality of medical care at Bascom Palmer. The physicians are listed with their practice locations.





Dr. Thomas Johnson


Dr. Hilda Capó



Dr. Audina Berrocal



Dr. John Guy



AMERICA'S TOP DOCTORS®

VITREORETINAL DISEASES

Thomas A. Albini, M.D. (*M*, *P*, *PBG*) Audina M. Berrocal, M.D. (*M*) Janet L. Davis, M.D., M.A. (*M*, *P*, *PBG*, *N*) Yale L. Fisher, M.D. (*PBG*) Harry W. Flynn, Jr. M.D. (*M*) J. Willliam Harbour, M.D. (*M*, *PBG*) Philip J. Rosenfeld, M.D., Ph.D. (*M*, *PBG*) Stephen G. Schwartz, M.D., M.B.A. (*N*, *PBG*)

CORNEAL AND EXTERNAL DISEASES

Eduardo C. Alfonso, M.D. (*M*) George F. Corrent, M.D., Ph.D. (*N*, *PBG*) William W. Culbertson, M.D. (*M*) Kendall E. Donaldson, M.D., M.S. (*P*, *M*) Richard K. Forster, M.D. (*PBG*) Carol L. Karp, M.D. (*M*) Terrence P. O'Brien, M.D. (*PBG*) Victor L. Perez, M.D. (*M*, *P*)

GLAUCOMA

David S. Greenfield, M.D. (PBG) Paul F. Palmberg, M.D., Ph.D. (M) Richard K. Parrish II, M.D. (M)

NEURO-OPHTHALMOLOGY

John R. Guy, M.D. (M) Norman J. Schatz, M.D. (M)

OPHTHALMIC PLASTIC AND RECONSTRUCTIVE SURGERY

Thomas E. Johnson, M.D. (M, PBG) David T. Tse, M.D. (M, PBG)

PEDIATRIC OPHTHALMOLOGY

Hilda Capó, M.D. (M) Craig A. McKeown, M.D. (M, PBG, N)

PEDIATRIC GLAUCOMA Elizabeth Hodapp, M.D. (M)

To schedule an appointment with a Bascom Palmer specialist, please call 1-888-845-0002 or visit bascompalmer.org.



BEST DOCTORS IN AMERICA 2014

VITREORETINAL DISEASES

Thomas A. Albini, M.D. (M, P, PBG) Audina M. Berrocal, M.D. (M) John G. Clarkson, M.D. (M) Janet L. Davis, M.D., M.A. (M, P, PBG, N) Harry W. Flynn, Jr. M.D. (M) Jorge A. Fortun, M.D. (PBG) Philip J. Rosenfeld, M.D., Ph.D. (M, PBG) William E. Smiddy, M.D. (M, P, PBG, N)

CORNEAL AND EXTERNAL DISEASES

Eduardo C. Alfonso, M.D. (*M*) Richard M. Awdeh, M.D. (*M*) William W. Culbertson, M.D. (*M*) Richard K. Forster, M.D. (*PBG*) Krishna S. Kishor, M.D. (*PBG*) Carol L. Karp, M.D. (*M*) Terrence P. O'Brien, M.D. (*PBG*) Victor L. Perez, M.D. (*M*, *P*) Lana Srur, M.D. (*M*) Sonia Yoo, M.D. (*M*)

GLAUCOMA

Steven J. Gedde, M.D. (M) David S. Greenfield, M.D. (PBG) Elizabeth Hodapp, M.D. (M Richard K. Parrish II, M.D. (M)

OCULAR ONCOLOGY J. William Harbour, M.D. (M, PBG)

NEURO-OPHTHALMOLOGY John R. Guy, M.D. (M)

OPHTHALMIC PLASTIC AND RECONSTRUCTIVE SURGERY

Thomas E. Johnson, M.D. (M, PBG) Wendy W. Lee, M.D., M.S. (M, PBG, N) David T. Tse, M.D. (M, PBG)

PEDIATRIC OPHTHALMOLOGY Hilda Capó, M.D. (M)

ANESTHESIOLOGY Steven I. Gayer, M.D. (M)

Miami M Palm Beach Gardens PBG Plantation P Naples N

Awards and Honors

The American Academy of Ophthalmology's annual meeting is the largest and most comprehensive ophthalmic education meeting in the world. Each year, approximately 400 courses, scientific sessions and symposia are presented to 15,000 ophthalmologists in attendance. Bascom Palmer's faculty, residents and fellows offered more than 85 instructional lectures and posters at the 2014 meeting held in Chicago. RICHARD K. PARRISH II, M.D., received the



GUEST OF HONOR SPECIAL AWARD from the Academy. Parrish, a highly respected international authority on glaucoma, was recognized for his decades of dedication to the field of oph-

Dr. Richard Parrish

thalmology and the Academy. In

addition to his glaucoma practice at Bascom Palmer, Parrish serves as associate dean of graduate medical education for the University of Miami Miller School of Medicine and recently served as President of the American Ophthalmology Society. The Academy also honored Bascom Palmer chairman, EDUARDO C. ALFONSO, M.D., with a LIFE ACHIEVEMENT HONOR AWARD; SONIA H. YOO, M.D., with a SENIOR ACHIEVEMENT AWARD; and JAMES T. BANTA, M.D., with an ACHIEVEMENT AWARD. DAVID T. TSE, M.D., received GEORGE B. BARTLEY, M.D., OPHTHALMOLOGY EDITOR honors and the SECRETARIAT AWARD.

To schedule an appointment with a Bascom Palmer specialist, please call 1-888-845-0002 or visit bascompalmer.org.

EDUARDO C. ALFONSO, M.D., has been named PRESIDENT-ELECT OF THE PAN AMERICAN ASSOCIATION OF OPHTHAI MOLOGY and PRESIDENT OF THE ASSOCIATION OF UNIVERSITY PROFESSORS OF OPHTHALMOLOGY. In this later position he will represent more than 300 ophthalmology departmental chairs, medical education program directors, and scientific research directors from academic medical centers around the United States.



J. WILLIAM HARBOUR, M.D. is the recipient of THE MACULA SOCIETY 2014 PAUL HENKIND MEMORIAL LECTURE AND AWARD presented for outstanding retinal research. Harbour is also a recipient of a \$150,000 SENIOR SCIENTIFIC INVESTIGATOR AWARD from RESEARCH TO PREVENT BLINDNESS.

Dr. J. William Harbour

At the annual meeting of the American Glaucoma Society, PAUL PALMBERG, M.D., PH.D. presented the Glaucoma Surgery Day keynote



lecture. Also at the meeting, assistant clinical professor of ophthalmology, TA CHEN PETER CHANG, M.D., received the



Dr. Paul Palmberg

society's prestigious MENTORING AWARD FOR ADVANCEMENT OF PHYSICIAN-SCIENTISTS.

Dr. Ta Chen Peter Chang

MARCO RUGGERI, PH.D., has received a 2014 STANLEY J. GLASER FOUNDATION RESEARCH AWARD. The University of Miami Miller School of Medicine's Glaser Awards recognize up-and-coming stars among the research faculty. The Glaser Foundation provided Ruggeri with funds to develop an innovative technology that will facilitate the diagnosis of retinal diseases in the pediatric population. Stanley Glaser, the award's benefactor, was a visionary philanthropist in South Florida, and the founding chairman of Bascom Palmer's Anne Bates Leach Eye Hospital's Board of Governors. Ruggeri also received the prestigious PASCAL ROL AWARD for his significant contributions to the field of ophthalmic technologies at this year's Biomedical Optics SPIE, the annual meeting of the world's largest society for optics and photonics. The award recognized Ruggeri for the introduction of a revolutionary imaging technology for advancing knowledge on the mechanism of presbyopia, the age-related loss of near vision.

Bascom Palmer's success is often focused on the achievements of our physicians and scientists. However, these accomplishments would not be possible without the help of our donors who support the Institute's sight-saving mission.

We honor and thank our many supporters for their generous commitment and philanthropy.

The Bascom Palmer Society

Honoring the Institute's most generous benefactors whose gifts exceed \$1 million, the Bascom Palmer Society was created in memory of the Institute's namesake, Dr. Bascom H. Palmer, an ophthalmologist who pioneered eye care in Miami.

Alcon Laboratories

Dr. Nasser Ibrahim Al-Rashid

Carl B. & Iris Apfel

Ms. Adrienne Arsht/ Hope for Vision

*Sadye Barrel

Bascom Palmer Eye Institute/ Alumni Association, Inc.

John E. Blair

Michele R. Bowman & Col. Joseph E. Underwood

*Ms. Theresa Broeman

*Mary C. Brosius & *George C. Brosius

*Mary J. & *George T. Brosius

*Robert M. & *Virginia M. Buck

*Mr. & Mrs. Willard Butcher

*Helen & *George Clarke

Mark J. Daily, M.D.

The Faculty of the Department of Ophthalmology of the University of Miami Miller School of Medicine

The Fanjul Lobby, donated by Florida Crystals Corporation

*Werner F. Farnell

The Celia Lipton Farris & Victor W. Farris Foundation, Inc.

Florida Lions Eye Bank

The Foundation Fighting Blindness

*Mr. & Mrs. Samuel J. Frankino

The Samuel J. & Connie M. Frankino Charitable Foundation

*Stanley & *Kathleen Glaser

*Mr. & *Mrs. Robert Z. Greene

*Allyn J. Heath

*Helen Herold

*W. Pruett & *Audrey M. Hickman

*Mrs. Lou Higgins

*William & Norma Horvitz *W. Starr & *Alvira Johnston *William M. Kennedy

*James L. Knight

*Clara Kresge

The Kresge Foundation

*Hugh & *Sally Lalor

*Anne Bates Leach

Henri & Flore Lesieur Foundation

Donna Litowitz

The Joe & Emily Lowe Foundation, Inc.

Mr. & Mrs. Milton S. Maltz Maltz Family Foundation

*William L. & *Evelyn McKnight

McKnight Brain Research Foundation

The Miami Lighthouse for the Blind

Ambrose Monell Foundation

*Dorothy S. Munn

The Murray Foundation National Philanthropic Trust

Frederic S. & Christine B. Nusbaum

Ophthalmology Research Foundation

Mr. & *Mrs. Raymond G. Perelman

*Mr. William & *Isabel Collier Read

Research to Prevent Blindness

*Edith & *Earl Retter

*Charlotte Breyer Rodgers *George G. & Estelle Rosenfield Walter G. Ross Foundation *Richard D. Siegal Anne & Matthew Smith Family Endowed Research Fund Strobis Glaucoma Foundation *Elsie & *Tolly Vinik Mrs. Caroline Weiss Richard G. West *Morty & *Gloria Wolosoff Foundation, Inc. *Shlomo Yeminy *Miles Zisson

*In loving memory



EDUCATION FOCAL POINT

Thanks to a \$500,000 gift from a long-time friend of Bascom Palmer, the conference center at Bascom Palmer at Palm Beach Gardens has a new name. **The McNulty Charitable Foundation Education & Conference Center** will be the hub of education and programming for the community as well as ophthalmic clinicians and scientists. The McNulty Foundation was established by Patience McNulty Campbell in 1987 and has been a generous Bascom Palmer supporter since its inception. Bascom Palmer thanks the foundation's trustees: Dale McNulty, Kim K. Campbell and Robert D. Harvey, as well as Heather Wyser-Pratte who serves as advisor to the trustees, for their commitment to advance vital sight-saving knowledge.

Marietta and Dale McNulty (standing) with Margarita Muina. Consummate volunteers for numerous organizations, the McNultys chaired Bascom Palmer's 2011 "Evening of Vision" gala and have volunteered to serve as chairs once again in 2016.

The Norton Society

Members of the Norton Society have generously supported Bascom Palmer with gifts of \$500,000 - \$999,000. This society honors the vision and leadership of Dr. Edward W. D. Norton, the Institute's founding chairman.

Ibrahim Al-Rashid Anonymous *Silvia N. Armstrong *Ruth Ann Asleson *Mrs. Dora Bak *Robert R. Bellamy Dr. & Mrs. Jose Berrocal *Roscoe E. Blyler *James H. Broderick *Ehtel P. Cady Mr. & Mrs. Silvio A. Cardoso Castle Connolly Medical Ltd. *William H. & Deborah Cochrane Arlyn & Stephen Cypen *Mary Rocha de E. **Deering** Trust *Mary L. Desmond Thorne B. & Monnie Donnelley Willis H. & Miren A. du Pont The Marmot Foundation *Jimenez R. Evangelina Ms. Katie Fasal Fight for Sight, Inc. *Fannie & *Jacob Frank *Ms. Elsie Freiman Dr. *Edward & *Theodora **Furey Trust** *Patricia Glass *Jane & *Gene Guttman *Olivia Hand *John L. Harshfield *Kenneth B. Haynes *Allyn J. Heath *Isador & Florence Hecht *Elizabeth T. Heim & *Margaret L. Rigby Memorial Fund *Shirley Heiman *Palmer Herman Hope for Vision *H. Jerome & *Thelma Joseph *Thomas N. & Patricia R. Kearns *Margaret Kelber *Gertrude G. La Londe *Estee Lauder *Lillian Light

*Ruth H. Marvin McNulty Charitable Foundation *Mr. & Mrs. D. Richard Mead Arthur l. & Svdelle Meyer Foundation M.H.B. Ophthalmics Mrs. Alison Miller Salomon Minuchin & Ruth Kibrick Miss Clare O'Keeffe Esther B. O'Keeffe Charitable Foundation The Olayan Group Olcott Family Foundation, Inc. John & Margaret Ordway *Lillian Redlich Regeneron Pharmaceuticals, Inc. *Frederick Reuter Jack W. Rich, Sr. *Ms. Lillian Rienzi *Leonard & Ari Rifkin *Eliza Phillips Ruden Mrs. Irving R. Rutkin Mr. & Mrs. Albert Sakolsky *Ralph S. Scott SCS Healthcare *Helen Scrimgeour *Richard D. Siegal Doris Shell Drs. *David H. & Maureen Smith Southern Dames of America The Starr Foundation Stearns Weaver Miller Weissler Alhadeff & Sitterson, P.A. *Milton Stein Edward N. & Della L. Thome Memorial Foundation *Gladys J. Toelle **Richard Tucker** *Charles H. & Elsie C. Warwick, III *Gladys Weiner Marcella U. Werblow Dr. & Mrs. Frank M. Williams *Cecilia Youngdahl

*In loving memory



Back row: Dr. John Strobis, Dr. Richard Parrish, Justin Strobis Front row: University of Miami President Donna Shalala, Mary Perper, Kara Donvito

GLAUCOMA RESEARCH ACCELERATES

John A. Strobis, M.D., FACP, and the Strobis Glaucoma Foundation have funded an endowed chair for glaucoma research at Bascom Palmer. Strobis, a 62-year-old board certified physician specializing in internal medicine, practices in Boca Raton, Florida. As a well-known and respected community physician, he has a large and loyal patient following. For more than thirty years, he has been on staff at Boca Raton Regional Hospital and has received many awards and accolades for his commitment to patient care. Strobis has six children: Justin; Kara, who is a Bascom Palmer major gifts officer; Ryan; Peter; Jacqueline; and Steffen. A generous gift made to the Strobis Glaucoma Foundation by Mary Perper and her late husband, Harold, was instrumental in funding the endowed chair.

When Justin experienced a sudden-onset of blurred vision in his right eye in 2001, the pressure in his eye was found to be dangerously elevated. Richard K. Parrish, II, M.D., diagnosed Justin with a very rare eye disease called Iridocorneal Endothelial Syndrome. Parrish will be the inaugural holder of the **Strobis Glaucoma Foundation Endowed Chair for Glaucoma Research**. Bascom Palmer gratefully acknowledges the friendship, benevolence and caring spirit of the Strobis family, who first experienced Bascom Palmer's dedication to vision care and research more than a decade ago, and have been avid supporters since that time.

The Luminary Society

This society recognizes individuals who are beacons for progress in vision research, clinical care and education. Generous donors have contributed gifts totaling \$100,000 - \$499,000.

*Anthony Abraham Anthony Abraham Family Foundation *Charlotte D. Ahrens Allergan, Inc. American Health Assistance Foundation L. Jules Arkin Family Foundation *Catherine Armstrong *Captain Eugene K. & Muriel M. Auerbach *Louis & Mary August *Ms. Allen Arthur Barco *Pondray R.M. Baldwin *Laurence E. Barreca Florence & Harry Hood Bassett The Bassett Foundation Bausch & Lomb. Vision Care *Katherine Begeest Harry Belafonte Robert R. Bellamy Memorial Foundation, Inc. *Helen L. Benenati **BrightFocus Foundation** *Isadore & *Jean L. Bloom Paul H. Broyhill Bryan Dare Holdings Limited *Mildred G. Burrows Mr. & Mrs. John K. Castle H.A. & Mary K. Chapman Charitable Trust The Rhoda & David Chase Family Foundation, Inc. The Chatlos Foundation *Mae Knight Clark *Louis & *Virginia Clemente *Nina V. Collins *Robert Costigan The Dana Foundation *Ellaruth S. Davidson *Leonard W. Diener *Lawrence J. & *Florence A. De George Charitable Trust Hermé de Wyman Miro The Dena Foundation *Adele Dousseau **Dunspaugh Dalton Foundation** *Mr. & *Mrs. Albert Ebstein *Frances M. Elliott

Lisa O. & George W. Etheridge, Jr. *Amelia P. Farquhar *Eric Feiler Fidelity Charitable Gift Fund **Finker Frenkel Foundation** *Mr. & *Mrs. Simon C. Fireman *Ms. Elizabeth C. Fisher *Bernice S. Fitzgerald *Helen W. Fraser Friends of the Congressional Glaucoma Caucus Foundation Friends for Life Robert G. & Eugenie S. Friedman Ruth & August Geiger **Charity Foundation** Genentech, Inc. *Mr. & *Mrs. Jules Gerson *Isadore Gilbert Glaucoma Research Foundation *Nellie F. Goettel *Paul R. & Hattye S. Gordon *Eleanor K. Graham Edward L. & Lois E. Grayson *M. Brenn & *Selma W. Green *Virginia E. Greenwald *Mr. Otto Guidi *Jane & *Gene Guttman *Ms. Gloria B. Halpern *Mr. Sydney L. Hammer *John L. Harshfield *Dr. Lawrence & Doris Hastings *Mickey Hayes *Jean L. Haynes *Claude Hemphill Mr. & Mrs. Edward L. Hennessy, Jr. The Edward L. Hennessy, Jr. & Ruth S. Hennessy Foundation Emma Clyde Hodge Memorial Foundation *Ms. Jessie S. Hoffman *John & Beverly Hoffman *Geraldine Howlett The Jewish Guild for the Blind/Lois Pope *Evangelina R. Jimenez *Walter A. Kahn

*Marcus Kallman

*Jhamatmal & Sumintra Kirpalani Knight Foundation Alan & *Marilyn Korest *Mildred W. Kraus *Mr. & Mrs. Morton Kutner *Nathaniel H. Kutcher *Gertrude G. La Londe The James Annenberg La Vea Charitable Foundation The Jefferson Lee Ford III Memorial Foundation The Josephine S. Leiser Foundation, Inc. Dr. & Mrs. Ronald Lepke *Jeanne Schulman Leventhal Herman & *Millicent Levinson *Marvin & Kay Lichtman Foundation *Dr. & Mrs. Warren Lindau *Mrs. Dorothy F. Littman *Carol Lucas *Paul R Lux Macula Vision Research Foundation *Ms. Helen Flesch Markowitz *Richard Markowitz *Daniel Marks *Ms Ann Maroni *Mr. & Mrs. Forrest Mars *Mrs. Charles A. Mastronardi *John & *Ellen McDonnell Mr. & Mrs. Randolph A. McKean Merck & Company, Inc. *Harriet Messinger The Miami Foundation Miami Retreat Foundation *Hazel Dayton Mills Mr. & Mrs. Peter Mosheim *Van & Jane Myers New World Medical, Inc. *Dorothy D. Noble North Dade Medical Foundation, Inc. The Calvin & Flavia Oak Foundation OTHERA Pharmaceuticals, Inc. *Rye B. Page Palm Beach Community Trust Fund

Mr. & Mrs. Wyckoff Myers Pfizer, Inc. *Mrs. Carl H. Pforzheimer, Jr. Pharmacia & Upjohn Co. *Emily Powers **Prince Resources** Sami Mnaymneh *Loretta Pritchard *Harvey T. & *Christy Reid Thomas E. Rodgers, Jr. *Mr. David S. Rosenberg *Nat &*Miriam Rosenthal *Mr. Joseph Rumbaugh Barbara & Herbert E. Saks Santen Pharmaceutical Co., Inc. Mr. & Mrs. Aurel Sarosdy Mr. Robert Shell Don & Connie Smith *Milton Stein *Mr. Jesse M. Teague *Dr. S. Henry & Sylvia Thaler **Richard E. Thiel TopCon Corporation Toppel Family Foundation** Daniel P. & Grace I. Tully United Way of Miami-Dade County, Inc. *Harry & *Margaret Uttal *Gladys W. Wallace *Nancy Sexauer Walsh The Sexauer Foundation *Mr. Alfred Walthers Alex J. Weinstein Foundation *Lena Wershaw The Dr. Jack Widrich Foundation Angela W. Whitman Mr. & Mrs. T. Jack White *Mr. & *Mrs. Ross Whistler *Josephine A. Wolf Mitchell Wolfson, Sr. Foundation The Wollowick Family Foundation Carl Zeiss Meditec, Inc.

The Founder Society

*Mr. & *Mrs. Leonard L. Abess Stanley H. & *Jill Arkin *Ruth Ann Asleson *Theodore Baumritter Estate of Louis Berens I. Jack & Elsie Bernstein Foundation *Crawford & *Mary Bernstein *Thomas H. & *Martha Blash *Esther Blattner *In memory of Edith June Blyler *Arnold Bortman *Mr. & Mrs. James Broderick *Florence F. Brooks *Catharine Breyer Van Bomel *Dr. Fred F. Brenner Community Foundation for Palm Beach & Martin Counties Louella Cook Foundation CooperVision Surgical, Inc. Mr. John D. Copanos The Kirk A. Copanos Foundation Barry S. Crown Dade Community Foundation The Arthur Vining Davis Foundation *Ms. Florence B. Dowdy The Eye Bank for Sight Restoration, Inc. Richard M. Fairbanks Foundation, Inc. Charles S. & L. Jean Faller Feig Family Foundation *Mrs. Norma Matz Fenton *Michael A. Fentress *Maurice & *Gertrude Finkle *Carl T. Fischer, Sr. Honorable Rex Ford *Dewey & Janet Gargiulo Mr. & Mrs. Robert Y. Garrett III The Marilyn Gaylord Charitable Trust *Mr. Hattye & Paul Gordon Greater Miami Jewish Federation Samuel Grossman *Herman Haimovici, M.D.

This society honors donors who have supported Bascom Palmer's mission with gifts of \$50,000 - \$99,999 that enable the Institute's physicians and researchers to combat blinding eye disease.

*Ms. Marjorie L. Haley *Anne M. Heeb *Mary B. Hirsch Dr. Norman & Ann Jaffe *Lucille K. Johnson Dr. Eugene E. & Marlene Joyce Hannah & Marvin Kamin *Mr. & Mrs. David Kantor *Mr. & Mrs. W. George Kennedy George & Joan Kessel Mr. & Mrs. Leonard Klorfine Norma & Leonard Klorfine Foundation John S. & James L. **Knight Foundation** *Izola Kruger *Mrs. Louis J. Kuriansky Robert E. & Ann D. Kusch The Eleanor Naylor Dana Charitable Trust *Helene S. Lantz *Anthony Lapka Michael R. Levine *Rose Lichtenstein Luis R. & Ana Mola Mr. & Mrs. Maren Moore *Anne P. Myers Novartis *Belle Ochiltree Mrs. Mary Perper **Phillips Foundation** *Gladys Post Mr. & Mrs. Earl W. Powell *Gertrude Reis Jacob L. Reiss Foundation Retina Research Foundation Guy B. Rhoton *Louis Richards Harold & Carolyn **Robison Foundation** *Mildred Rohrlick Helena Rubinstein Foundation Sanbio, Inc. John & Heloine Savoir Dr. Norman I. Schatz

Anjette & Fred Scheiman

- *Ruth Schumann Schwab Charitable Fund Mrs. Josiah Shamroth Thomsen Foundation Inc. Roy & Niuta Titus Foundation Topcon Medical Systems Inc.
- United Way of Martin County *Ms. Laura Weinsoff *Gladys DuBois Yaffey *Mr. & *Mrs. Sy Ziv
- *In loving memory



Dr. Eduardo Alfonso, University of Miami Trustee Frances Wolfson, Jeri Wolfson and University of Miami President Donna Shalala at the groundbreaking for Bascom Palmer's new center at Naples.

Bascom Palmer Eye Institute is grateful for the generosity of the following supporters who recognize the value of vision and have helped underwrite the construction of our new Naples center.

Mr. & Mrs. Marcelo Alvarez Mr. & Mrs. William Avery Vernon A. Ball Dr. & Mrs. Joseph Beauchamp Paul H. Broyhill Mr. & Mrs. Donald W. Campbell **Cynthia Crocker** Mr. & Mrs. Andrew Cummins **Emma Clyde Hodge Memorial Foundation** Mr. & Mrs. George W. Etheridge, Jr. Mr. & Mrs. Charles L. Faller Florida Lions Eye Bank Janet Gargiulo Alan Korest Mr. & Mrs. Richard D. Lewis Mr. & Mrs. Robert Nolan **Ophthalmology Research Foundation** Mr. & Mrs. James Partridge Claire J. Stocking Drs. John T. Line & Claudia I. Vidal Dr. & Mrs. Frank Williams

James M. Haley

The Vision Society

The Able Trust Mr. & Mrs. Elliot M. Abramson Mrs. Sam H. Abramson Mrs. Ana Adler Advanced Cell Technology Advanced Medical Optics *Mrs. Anna R. Alberico *Mr. Leo N. Albert Ruth Albert *John Alexander Dr. & Mrs. Eduardo C. Alfonso Alimera Sciences, Inc. Mrs. Angela Alvarez AMO USA, Inc. *August S. & Bette Andersen Dr. Douglas & Wirtley Anderson The Angels of Charity, Inc. Anonymous The Applebaum Foundation *Viola J. Anterburn, Jr., Esq. Mr. & Mrs. Ural Ataman Mrs. Veronica Atkins *Mr. Herman Auerbach Mr. Burton August Mr. & Mrs. Bill Avery Mr. Richard E. Azar Bailey Family Foundation, Inc. *Mr. & *Mrs. Joseph Baird Mr. & Mrs. H. Barnhouse Richard E. & Mary Lee Bastin Mr. Myron B. Bauer Mr. Lang Baumgarten Dr. Joseph & Jean Beauchamp Dr. Carmine & Carol Bedotto Ms. Paula A. Bebj *Mr. James A. Bell Dr. Stuart H. Bender *In memory of Milton Bergman Judy Bergman *Mr. Morris Bernhard Mrs. Helen B. Bernstein-Fealy **Better Vision Institute** Roger E. & Mary L. Birk *David & Susan Bisgeier The Bauer Bisgeier Foundation

Harold & Erika Bishins Alfreda Blagaich-Smith Dr. & Mrs. Christopher F. Blodi Mrs. Judith Bloom Morris & *Olga Bluestein *Ms. Jeanne Blumberg *Ms. Florence R. Blunden D. Dixon Boardman *Ms. Constance M. Boggild *Mrs. Sorrel Ross Bollet *Mr. Samuel Bolnik Anita & *Leonard Boxer Mr. & Mrs. William M. Boyer Charles W. Brand *Gordon & Trudy Brekus *Arthur & Marilynn Bressman Mr. Jack Brier Norma & Larry Brodell *Mr. & *Mrs. James Broderick *Mrs. Rena M. Broidy *Mr. & Mrs. Sheldon V. Brooks Sara B. Brorein Mr. Colon Brown, Sr. Mr. & Mrs. John B. Brown Mr. James Bryan Auto Team Management *Mrs. Blanche S. Buck *Fave Buchbinder Dr. Helmut & Heide Buettner Elsie Burstein David H. & Betty J. Burrows Betty M. & David H. Burrows, Jr. Mr. & Mrs. George Bursak Jean J. Busch Rita Campo Mrs. Marilyn S. Cahn Mr. & Mrs. Hilario F. Candela Robert & Colette N. Cardone *Ms. Hazel H. Carlson Mr. & Mrs. Kenny Carmel Mr. Robert A. Carnavil *Thomas J. & *Constance Cassady Daniel S. Catalfumo Family Foundation, Inc. Ms. Nancy Cath

Donors whose gifts total \$10,000 – \$49,000 are recognized in this society, honoring their vision for a world free of blindness.

*Ms. Alice L. Davidson

Sy & Joyce Chadroff Mr. Philip H. Chakeres Mr. & Mrs. Alberto Chamorro Dr. Stanley & Jean Chang Mrs. Leona Chanin Marcy & Leona Chanin Foundation Mr. Jonathan Chariff Dr. Steve Charles *A. Mabis & Jane Chase Dr. Percival & Carolyn Chee Mr. & Mrs. Te Chen Chengdu Kanghong Biotechnology Co. Ltd. Clarity Medical Systems, Inc. Dr. & Mrs. Robert L. Clark Dr. S. William Clark, III Dr. John G. & Diana Clarkson Dr. Henry Clayman Clavman Family Charitable Foundation Mr. Charles E. Cobb Ms. Carol Rae Cohen Mr. & Mrs. Maurice Cohen Dr. & Mrs. Nathan Cohen Jean & *David Colker *Mrs. Mary Call Darby Collins James J. Colt Foundation, Inc. Mr. & Mrs. Harold F. Corrigan **Connecticut School** of Broadcasting Dr. & Mrs. Thomas B. Coulter *Marjorie & Irving Cowan *Shirley I. Cowell *Mrs. Pauline W. Crawford Judge A. Jay & *Eleanor Cristol Ms. Cynthia A. Crocker Mr. Garv B. Crouch Dr. William & Paula Culbertson Mr. & Mrs. Andrew E. Cummins Dr. Victor & Mary Louise Curtin *Jeanne Curtiss *Judge Irving & Hazel Cypen The Eleanor Naylor Dana Charitable Trust Mr. & Mrs. Henry Danker

James L. Davis *Mrs. Cecile L. Demers John & *Elizabeth Deinhardt Mr. & Mrs. Larry Deitch *Mr. Henry T. Diehl Mary De Gunzburg Steven Feig Delray Lighting, Inc. Mr. & Mrs. Ken Denison The Richard & Helen **DeVos Foundation** *Virginia P. Dooley Karvn & Stuart Dornfield Mrs. Otto E. Dreikorn Mr. Irving L. Duchan Dr. Lee R. & Alvina Duffner Mr. & Mrs. Tully F. Dunlap *Mary Elizabeth Durant *Mr. & Mrs. Atwood Dunwody Peter & Pamella Dupuis *Margaret Edelstein The Robert & Gail Edelstein Foundation, Inc. Mr. & Mrs. William J. Edwards Ms. Nancy J. Ellison *Mr. & Mrs. Robert Elmore The Dorothy Erismann Foundation Mr. & Mrs. Charles Ervin The Saul & Theresa **Esman Foundation** *Mr. & Mrs. Daniel Ettlinger The Eye Bank for Sight Restoration, Inc. *Ms. Frieda Fain *Mr. Donald R. Farquhar Fidelity Charitable Gift Fund *Mr. & *Mrs. Arthur Fields Dr. & Mrs. Yale Fisher *Ms. Anne Fleisher Florman Family Foundation, Inc. Dr. Harry W. & Donna D. Flynn Dr. & Mrs. John T. Flynn * Jeanne J. Ford Dr. Richard K. & Janet F. Forster

The Vision Society

*Anne Halapin Francis Charlotte & *Morton Frank *Ms. Louise Freas Muriel S. Freund *Mr. & Mrs. Samuel Friedland Fred & Jane Friedman *Mr. & *Mrs. Irving Fuchs Dr. Tadashi & Toshi Fujino Dr. Dwain G. & Patricia Fuller Michael S. Fuller & Jerry L. Lewis Dr. Wayne E. & Helen Fung Mr. & Mrs. Stanley Gaines *Mr. & *Mrs. Muriel Gammage *In honor of Dr. Donald Gass Dr. & Mrs. Henry Gelender Mr. Bertram Milfred Gerson Mrs. Carole S. Gerstein Robert Giacin **Community Service Foundation** of Broward County Mr. & Mrs. Scott Gilbert *Ms. Grace M. Gilson *Mr. Mario Gimenez Drs. Joel Glaser & Norman J. Schatz Fund at The Miami Foundation GlaxoSmithKline *Mr. Irving Goldman Steven E. Goldman *Ms. Helen A. Goldsmith The Tamra Gould & Howard Amster II Philanthropic Fund Phyllis & Lee Gorin Mary M. Graham Barbara Greene Dr. & Mrs. Michael Gressel Susen & Herb Grossman *Ms. Helen Gunn Cecil Hackett *Ms. Dorothy E. Hadden Lauren F. Hager, Esq. Mr. & Mrs. Lee F. Hager *Irma Haigh George E. Hall

Mr. Roy Halman Mr. & Mrs. Peter Halmos Edgar Hamm Trust Sol & Minnie Handwerker Mr. Bahaa R. Hariri Ms. Paula J. Harris *Dr. & Mrs. Glen Harrison *Abraham & Wendy Hases *Mrs. Roscoe G. Haynie *Mr. David J. Heffernan Mrs. Lorna S. Heisler *Mr. Allen G. Heintzelman *Mr. Ingeborg Helfers Ted & Carole Hepburn Mrs. Marjorie T. Herdon Lester K. & Mildred Hersch *Ms. Mary Louise Hieber *George F. Hilton, M.D. *Mr. & *Mrs. Ernest Hochwald Bernice Hokin *Mercedes G. Holey Mr. & Mrs. Marvin Hollub *Ms. Geraldine Howlett Mr. & Mrs. Lawrence D. Howell II House of Blues Entertainment, Inc. Mr. Stanley S. Hubbard The Hubbard Foundation Dr. & Mrs. David M. Hunter Sanford & Judith Huston *Francoise Hutchison Mrs. Arthur Huttoe Dr. William L. & Sue Hutton Ida Hutzler Charitable Trust The Inserra Family Foundation The International Research Foundation for Children's Eyecare Inc. Intralase Corporation Investors Trust Assurance SPC IOP, Inc. ISTA Pharmaceuticals. Inc. J.A.B. Ophthalmics

Dr. & Mrs. Scott L. Jaben Lola & Donald Jacobson *Mr. & Mrs. John C. Jansing *Ms. Anna H. Jennings Dr. & Mrs. Andrew G. Jessiman Jewish Community Federation of Cleveland Jewish Federation of Omaha Foundation Iewish Guild Healthcare Alfred L. Johnston *Mr. & *Mrs. Hyman Joseph Dr. Eugene E. & Marlene Joyce *Ruth B. Kamaiko *Mr. & *Mrs. Burton Kahn Karl Kirchgessner Foundation Mrs. Margaret A. Kassab *Ms. Margot Kaufmann *Mr. & *Mrs. Arne Kauppinen *Ms. Mildred Kaye *Ms. Shirley H. Keeti *Mr. Henry A. Keller, Sr. *Mrs. Elizabeth L. Kelly *Ms. Helen P. Kelly Mr. & Mrs. James Kempe Wendel & *Evelyn Kent Kent-Lucas Foundation Michele & Howard Kessler Edward Kesten Mr. & Mrs. Douglas Kinney *Dr. & Mrs. Ralph E. Kirsch Mr. & Mrs. Jay Kislak *Ms. Iris Kite *Ms. Helene Klein Dr. Elliot & Fruema Klorfein Knights Templar Eye Foundation, Inc. *Mr. Henry O. Koehler *Ms. Fay Koenig Ms. Nancy Komorowski Mrs. Roz Kovens Sharon Kranys Dr. Jan & Myra Kronish

Joseph Kubacka, Jr. Lawrence & Marcia Kunken Jeffrev C. Kusch *Ann W. LaFontaine Landon Family Foundation The Kenneth A. Lattman Foundation. Inc. *Mrs. Mary J. Leahey The Gary & Bernice Lebbin Foundation, Inc. Patricia Lee Dr. Richard Lee *Mr. A.J.W. Le Bien *Mr. Max Lebow James & Marjorie Leenhouts Mr. & Mrs. Howard Lester *Mr. William Levenson Ruth Levkoff Gerda Levy Dr. Mary Lou Lewis & *Mr. Jack Lewis Mr. & Mrs. Richard D. Lewis Mr. Walter Linde George L. Lindemann, Jr. *Mr. Meyer Lipson *Mr. Gus Lobenwein Mr. & Mrs. Richard Lombart Mr. & Mrs. Richard Thomas Lowe *Paul R. Lux The Macula Society *Mrs. Frances Maichin *Ms. Ruth Mallov The Mailman Foundation *Ms. Helena A. Manning *Mrs. Mary Mikesell Mapp Charles B. & Helga Marqusee Jaime & Magda Marti *Mrs. Carrie Turino Mastronardi Mr. & Mrs. Bernard Mayer Dr. & Mrs. John B. McBeath The McCashin Family Robert & Lorraine McCashin *Clare Broeker McCormick

Robert J. McDonald R. Cathleen Cox McFarlane Charitable Foundation, Inc. Mr. James McIntosh *Mrs. Janet M. McKenzie Dr. & Mrs. Brian R. McKillop *Ms. Evelyn E. McLaughlin *Mr. & *Mrs. Samuel McLendon Dale & Marietta McNulty Dr. Jerry & Rhona Meislik Mellon Private Wealth Management Mr. & Mrs. Harold Menowitz The Harold & Sophie Menowitz Foundation Dr. & Mrs. Mark F. Mergen Jeannine P. Merrien Merrill Lynch & Co. Foundation. Inc. Thomas M. & Sarah V. Mettler *Deborah Meyer *Lena Meyers The Miami Foundation Pauline & George Michel, Jr. *Mr. Harry V. Miles II Dr. Gordon R. Miller Mitchell Wolfson, Sr. Foundation Mr. & Mrs. Jack Miller Mr. & Mrs. Monroe Milstein The David Minkin Foundation *Ms. Susanne Mock Mr. & Mrs. Herbert N. Morgan Joyce Wallace Morgan Frank N. & Deborah Morgenstern *Ms. Marion F. Mosher *Ms. Mildred B. Mount *Florence Green Mufson Mr. Lawerence M. Mullen Mr. & Mrs. Linton Murdock John P. Murray Jr. Family Joseph L. Muscarelle

Foundation. Inc.


Peter L. Myers

HONORING PARENTS

Faculty member Richard Lee, M.D., Ph.D. established the Lee Family Community Service Award this year to honor the memory of his parents, who believed in service to those in need. The award honors a graduating ophthalmology resident or fellow who has provided exceptional community service. The recipient of the inaugural Lee Family Community Service Award was presented to Bascom Palmer senior resident and now retina fellow at Bascom Palmer, AJAY E. KURIYAN, M.D., M.S., for his leadership in teaching medical students while providing vision screenings to underserved communities throughout South Florida. Kuriyan was provided a monetary award and a plaque during Bascom Palmer's 2014 Residents Day. Lee, a glaucoma and cataract specialist, is director of community ophthalmology for Bascom Palmer. Lee also coordinates the activities of Bascom Palmer's Vision Van, and accompanied the Van to Japan in 2011 so that it could be used by Japanese ophthalmologists and healthcare workers to offer emergency screenings and treatments to those people affected by the Tohoku-Pacific Ocean earthquake.

Mr. & Mrs. Anthony J. Myrua Albert Nahmad-Watsco, Inc. Mr. & Mrs. Randy Nelson Neovista, Inc. Neurotech USA, Inc. Mr. & Mrs. Bob Nolan Northern Trust Bank of Florida Novartis Farmaceutica, S.A. De C. Novartis Pharma Logistics Inc. Drs. Karl R. Olsen & Martha E. Hildebrandt **Ophthotech** Corporation Optovue, Inc. Oraya Therapeutics, Inc. Dr. Robert & Barbara Osher Mr. Jose O. Padron Padron Family Foundation, Inc. Palm Healthcare Foundation

*Mrs. Helen E. Palmer PanOptica, Inc. Ms. Joan Goldstein Parker Col. Charles H. Parker The Payne Fund *Bernard S. & Marjorie D. Peck Mr. & Mrs. Phillip Pedone *Norma K. Perdue *Dr. David Perlberg *Helen Perlberg *Mary Jane Perlberg Mr. Stanley Perlmeter Mrs. Joseph Pesenti Ms. Margaret C. Peyton Philios Foundation, Inc. *Ms. Sybil A. Pickett *Mr. Julius Edward Pierce Mr. & Mrs. Richard C. Pietrafesa Mr. & Mrs. Frank T. Pilotte



Dr. Richard Lee

*Ms. Gertrude Piotrkiewicz *Mr. Frank H. Poe Mrs. Beatrice Polevoy *Ms Zwia Pollen Mr. & Mrs. J. Pollio Jr. Pollio Family Foundation, Inc. The Lois Pope LIFE Foundation Sir Edward & *Lady Anna Lee Porter Potentia Pharmaceuticals Dr. James O. Powell *Mrs. Dorothy Preefer Prevent Blindness Florida Mr. & Mrs. John Pulling Mr. & Mrs. Leroy B. Raffel *Ms. Jean B. Rand *Ms. Berthola Rasmussen Mrs. Ruth T. Rauch *Ms. Adele G. Reed

The Vision Society

*Ms. Mary C. Reilly *Ms. Emily Reily Fred A. Reisman Mr. B. Coleman Renick, Jr. *Mrs. Stella A. Renshaw Ms. Janice Revitz *J. Walter & Phyllis H. Rex *Oliver A. Reynolds *Mrs. Marion Rice Mr. & Mrs. Craig Rickert *Helen Rider Mr. & Mrs. Nicholas Robinson Gussie Robbins Mr. & Mrs. Mark Rodack Bill Rollnick & Nancy Ellison Rollnick Gilbert J. Rose, M.D. Jerry Rosenbaum, M.D. Kenneth Rosenberg Foundation Bernis & Richard Rosenbloom Dr. Steven I. & Lisa Rosenfeld In honor of Philip J. Rosenfeld from a grateful patient The Rosenstiel Foundation Mr. & Mrs. Barry P. Rosenthal Ms. Nancy Ross Mr. & Mrs. Walter Ross *Mr. & *Mrs. William Ross Matthew Roth Mr. & Mrs. Michael J. Roth Ronnie Roth *Mr. & *Mrs. Bryan Rothfuss *Mr. & *Mrs. Bernard Rudnick Mr. & Mrs. Stanley M. Rumbough, Jr. *Ms. Lela S. Rumill Louise Runnells Mr. & Mrs. Alvin Rush Rush Family Charitable Trust Kathryn J. Rybovich Mr. Jacob & Shari Safra Albert & Carolyn Sakolsky Mr. Irvin Saltzman Mr. & Mrs. Ralph Saltzman

Mr. & Mrs. Philip Samet Dr. & Mrs. Joel Sandberg *Mrs. Irene Sands *Mrs. Nelson P. Sanford Santen Incorporated Santen Holdings *Mr. & *Mrs. Ben Sarnoff Ms. Madelyn Savarick Ms. Helen L. Schacht Max & Evelyn Schacknow Foundation, Inc. *Mrs. Rosalind Schaffer Mark P. Schnapp *Mr. Alan Neil Schneider Schepens International Society Barbara Schoenfeld Mr. & Mrs. Stanley Schwartz Dr. & Mrs. Arthur L. Schwartz *Dr. Berthold E. Schwarz The Berthold T.D. and Thyra Schwarz Foundation Jay B. Shapiro, Esq. Doris L. Shell *Dr. & *Mrs. Harry Shpiner Richard G. Shugarman, M.D. Ralph & Liesel Scott Dr. Ronald L. Seeley Senville Foundation Sequenom Center for Molecular Medicine Dr. Raymond Sever The Peter Jay Sharp Foundation Morris Shiveck & Lois Russell Richard G. Shugarman, M.D. Mrs. Adele Siegel Philip T. Siegel, DDS Dr. David W. Sime Mr. William Simon Dr. & Mrs. Joseph A. Singer Sirion Therapeutics, Inc. *Ms. Emma R. Siskind *Ms. Theresa M. Slater Eunice Sloan Joan Kennedy Slocum

Edward W. Smith Jr. Foundation The *Honorable & Mrs. David S. Smith *Mrs. Bertha P. Smolian *Ms. Madeline Solberg *Morris Sosnow *Elmor & Anna Spector Elaine Grosfield Spero Leslie W. Spero Mr. & Mrs. Peter Spillis *John C. Stafford Dr. Thomas J. Stafford J. Harold Stanley, M.D. *Mrs. Corinne H. Starlight Mr. & Mrs. Albert Staton Mrs. Ethyl H. Steinau *Mr. & Mrs. Charles T. Stewart Fredric & Catherine Stinson Frank Strick Foundation, Inc. Mr. & Mrs. Harry Sugarman Suram Trading Corporation Ms. Sophia Talazko Drs. Myron & Monica Tanenbaum Mr. & Mrs. H. Tanner Theodore & Alice Tarone Stanley & Joni Tate Mr. Ralph Tawil *Mr. & *Mrs. Orlando Teruzzi *Mr. Richard E. Thiel Thrombogenics, Inc. Mr. & Mrs. Robert J. Tomsich Rick, Margarita & Steven Tonkinson Tokyo Optical Co., Ltd. *Mr. & Mrs. Harold Toppel Drs. David & Jean Tse Dr. David N. & Lynda Tucker *Mrs. Helen Uchitel United Jewish Community of Broward County, Inc. Town of Palm Beach United Way Inc. *Mrs. Harry Uttal

Valeant Pharmaceuticals International, Inc. Mr. & Mrs. William L. Van Alen *Mr. Henry Van Milligan Dr. & Mrs. Mylan Van Newkirk Vista Building Maintenance Service, Inc. *Harry Webster Walker Gary R. Wallace Dr. Wilson K. & Karen Wallace Dr. John D. & Mrs. Josephine Wang Ms. Xiaojin Wang Ms. Nancy Palmer Wardropper Mr. & Mrs. Edward G. Watkins The Weiler Foundation-Bartlett Burnap *Ms. Marian Weisman *K.B. & Edna Weissman Arthur & Gullan Wellman/ Medical Research Trust *Ms. Julia Wiest Wikstrom Foundation *Nina J. Williams, Esq. Mr. & Mrs. Eugene B. Willner Wilmington Trust Mr. & Mrs. Don Winer Mr. & Mrs. Marshall Wishnack Anne Wolfers Revocable Trust *Zelma S. & *Henry E. Wolff Amy Wollowick *Mrs. Sara Hopkins Woodruff Norman Woodlief M.D. Jerome A. Yavitz Charitable Foundation, Inc. Stephen H. Cypen, President The Harry & Rose S. Zaifert Foundation Dr. Harvey Zalaznick Carl Zeiss Surgical, Inc. Mr. & Mrs. John Zelaya Mr. & Mrs. Isaac Zelcer

The Friend Society

Members of the Friend Society support Bascom Palmer's mission to ease the burden of eye disease in adults and children. Friends have donated \$5,000 - \$9,999.

*Louis W. Abrons *Alice E. Adams Aerie Pharmaceuticals Mr. & Mrs. Marcelo Alvarez *Mr. & Mrs. Mario Amiguet Mr. Daniel P. Anderson Mr. & Mrs. Gene Apruzzi Aquesys, Inc. Dr. & Mrs. Roberto Arguello Mr. & Mrs. John E. Aurelius Mr. & Mrs. Ronnie Bailey Helene C. Barnett Lowry M. & Diana M. Bell Dr. Leonard Berg Malcolm & Sandra R. Berman Ms. Helen B. Bernstein Bioptigen, Inc. Mr. & Mrs. John J. Brunetti The Brunetti Foundation Mr. & Mrs. Donald W. Campbell S.J. Carter Tyna D. Carter Mercedes Q. Cassidy Harvey R. Chaplin John B. Christie Dr. Elaine L. Chuang Mr. Russell A. Clusman John A. Costin Henry T. & Margarita Courtney Norma D. Crews Maria S. Crowley Abraham H. Dantus Marie & Ted Deckert Ms. Leslie Delman Ricardo J. Dell'Orto Dr. Vincent P. deLuise Dr. David R. DeMartini Dompe SpA Mr. & Mrs. Alexander W. Drevfoos Mr. & Mrs. Aaron J. Edelstein Mr. & Mrs. Joseph Fidanque, Jr. Mrs. Brenda A. Fisher Dugald A. Fletcher Eva H. Forsyth

Martin J. Fox Mr. Morton Frank *Sylvia Fried David & Janet Gable Don C. Gardiner Mr. & Mrs. Martin J. Gelb Mrs. Marilyn Girsh Michael Goldman Mr. & Mrs. Rick Goldsmith Dr. & Mrs. Pascal J. Goldschmidt Mr. & Mrs. Paul R. Gordon Illa Gotlib Mr. & Mrs. Morton R. Goudiss Nancy Green The Walter & Christina Griffith Foundation, Inc. Julio Grosfeld William C. Haas O. Bruce Hadden Eduard Haefliger Claire E. Hager Jamal A. Hakim James Haley Mrs. Diane T. Halpryn Mrs. Harriet C. Halpryn Mr. & Mrs. Philip E. Hecht Barry N. Heimlich Mr. & Mrs. Javier Herran Dale K. Heuer James Hoak Jacqueline S. Hochberg Dr. Elizabeth A. Hodapp Donald Holton Dr. Andrew J.W. Huang Betty P. Jarrell Dr. Karen M. Joos Helene C. Karp Irving D. Karpas Dr. Louis Kasner Josephine W. Kenin John J. Kenney Mrs. Jorie Butler Kent Dr. James M. Klein Dr. & Mrs. Gregg T. Kokame Mario L. Kreutzberger

Mr. & Mrs. Daniel H. Krivit Dr. Arnold J. Kroll Dr. & Mrs. Stephen M. Kulvin Mr. & Mrs. John Lance Mr. Antonio Lastra Rivera Brandon Worldster Lee, M.D. Dr. Sao B. Lee Mrs. Tova Leidesdorf Drs. John T. Lind & Claudia I. Vidal Mr. Jack L. Liggett Dr. Isaiah A. & Marilyn M. Litvak Dr. Malcolm N. Luxenberg Dr. Sidney Mandelbaum Mr. & Mrs. Charles Marksberry Amy McLean Dr. Walter C. McLean R. Emmett McTigue Gail K. Melhado Dr. & Mrs. Donald K. Miller Peter E. Miller Morgan Stanley Smith Barney Charlotte C. Morgan Moria. Inc. H. B. Morley **Irving Morris** Marcus Muallem, M.D. Isaac Muhtar Mr. Lawrence Mullen Nidek, Incorporated *Alvin Nosnick Ben Okun Mr. & *Mrs. Sidney Packer Paul S. Pariser Mr. & Mrs. Jim Partridge Gerardo M. Perez Warren A. Peterson Ogden M. Phipps Carlos Planas Edwin Pope Dr. & Mrs. Donald G. Puro Quark Pharmaceuticals, Inc. Al Rivera, M.D. Lourdes M. Rivera, PhD Mr. Nestor Rivera

J. Nielsen Rogers Jules M. Romfh Leslie Rose Dr. & Mrs. Philip J. Rosenfeld June O. Rudolph Jane B. Rutenberg Sheelah M. Ryan Ruben F. Salinas Norman Sanders Sanofl-Fovea Anne T. Shafer H. Allan Shore Jacqueline Simkin Leon Simon Dr. Jack O. Sipperley Dr. Virgil E. Sklar Dawn Smyth Dr. Frank A. Spellman Charles E. Springer Louise Springer Mr. & Mrs. Seymour Stall Mr. & Mrs. Roger A. Starner Dr. William R. Stiles Ms. Claire J. Stocking Franz T. Stone Mr. Robert A. Stone Iona F. Sussman Mr. Antonio J. Tambone Mr. Saul Tawil Tearscience, Inc. Robert E. Thompson James S. Tiedeman Pedro A. Villoldo Roberto Warman, M.D. WaveTec Vision Erving and Joyce Wolf Foundation Mr. Erving Wolf Mr. & Mrs. Allen Wyett Dr. & Mrs. David L. Yarian Mrs. Beverly White Yeager Mr. & Mrs. Sheppard W. Zinovoy

Mr. & Mrs. Humberto E. Robles

Society of One Thousand

This society recognizes donors who invest in healthy vision by helping Bascom Palmer realize an extensive range of sight-saving programs. Donors whose annual gifts of \$1,000-\$4,999 were received between January 1, 2013 and September 30, 2014 are listed below.

GIVING THE HOPE OF SIGHT

There are a broad range of philanthropic giving societies available at Bascom Palmer. Please contact the development office at 305-326-6190 for benefits associated with giving societies or for additional information.

Thank you!

Dr. Gary W. Abrams Mr. Rafael Acosta Anonymous Elizabeth Arden, Inc. Associated Jewish Charities of Baltimore Ms. Louise Austin Mr. William P. Baer Dr. James Banta Dr. Lisa R. Battat Ms. Millicent Bauer Mr. & Mrs. Bruce Bergman Mr. Howard Bernick Mrs. Maxine Bernstein Mr. & Mrs. David Bigelow Mr. & Mrs. Mark Ward Bitz Mr. Ernest Bogen Ambassador Nancy Brinker Dr. & Mrs. Donald Budenz Mr. Peter Burgess Sol & Herminia Cantor Foundation Dr. Rolando Chanis Mr. & Mrs. Gabriel J. Choquette Mr. & Mrs. James Cleaver Mr. & Mrs. George A. Cohon Ms. Maude Cook Dr. George Corrent Mrs. Jenny Cyker Ms. Phyllis Palmer Dirkes Dr. & Mrs. E. John Eberhard

Dr. & Mrs. Charles W.G. Eifrig Mr. & Mrs. David Ertel Mr. J. Douglas Esson **Fidelity Corporate Services** Dr. & Mrs. Abraham S. Fischler Mr. & Mrs. Arnold Fleisig Mr. & Mrs. Roger Flynn Dr. Anna Galanopoulos Gregory & Carol Georgieff **Glaukos** Corporation Mr. Adam Gogola Dr. David Goldman Dr. Martin Greenberg Mr. Samuel Gurevich & Dr. Sarah Wellik Mr. & Mrs. Alfredo Gutierrez Mr. & Mrs. Dana A. Hamel Dr. & Mrs. Maximo Handel Mr. & Mrs. James Harvey Dr. Thomas J. Heigle Hennion & Walsh Inc. Doris & Martin Hoffman Family Foundation, Inc. Mr. H. Scott Huizenga Mr. & Mrs. Herbert H. Jacobi Mr. & Mrs. James C. Jacobs Mr. & Mrs. Donald Jacobson Ms. Lola Jacobson Dr. Sulayman Jallow Mr. Morton Kalin Mr. Daniel R. Kanell

Mr. & Mrs. Michael Klebanoff Mrs. Heidi Klein Dr. James M. Klein Mr. & Mrs. Sidney Kohl Maurice H. Laszlo, M.D. Mr. & Mrs. Richard Leben Mr. Bruce B. Lederman Bradford William Lee, M.D. Ms. Alice Levee Mrs. Bernice Levinson Dr. Thomas J. Liesegang Dr. Robert W. Lingua Mr. & Mrs. Pascual Loffreno Mr. Lewis Lubitz Ms. Jacqueline Malloy In Memory of Barbara Marks Mr. & Mrs. Sean McGould Dr. Lee McLean Mr. & Mrs. Allen Meetze Merz Pharmaceuticals *Celia Messinger Mr. Frank Metzger Mr. Jerome W. Moff Dr. Jeffrey K. Moore **NBT Enterprises** Nidek, Incorporated. Mr. Michael W. Oliveri & Mrs. Patricia A. McConnell Dr. & Mrs. John C. Olson Ms. Eleanor Pashelinsky **Philips Electronics** Mr. James E. Niederhofer Mr. Frank Pinto Mr. & Mrs. Roy K. Plum Raymond James & Associates. Inc. Mrs. Esta B. Ress Dr. Preston P. Richmond Mr. Andres Rivero Mr. & Mrs. Ennio D. Rocchini

Dr. Robert H. Rosa Justin Rothberg Col. Robert W. Rust Mr. & Mrs. Don A. Salyer Mrs. Enery Samlut Dr. & Mrs. Zbigniew Scheller *Concetta DeSimone Silver Joan K. Slocum Foundation Stanley H. Spieler Mr. & Mrs. Peter Strand Dr. Homayoun Tabendeh Mr. Steven Tanger Mr. & Mrs. Donald Taylor Mr. & Mrs. Harold R. Teltser Mr. Donald V. Thompson Mr. Norman Tomlinson Mr. William A. Torrey Mr. & Mrs. Jerome Tuck United Way of Dade County Mr. & Mrs. Abby Vicencio Waltman & Cohen Mrs. Karen Watkins Mr. & Mrs. Bill Weeks Mr. & Mrs. Steve Weiner Mr. & Mrs. John F. Welch Dr. & Mrs. William J. Whelan Isidore & Patricia Wollowick Foundation Dr. & Mrs. M. Worman Xcovery Vision Tyrogenex, Inc.

The Society for Encouraging Endowment

This society recognizes those individuals who ensure Bascom Palmer Eye Institute's legacy by making the Institute a beneficiary of their estate or financial plans. Please let us know if you have included Bascom Palmer in your estate plans so we may recognize your investment in our future.

Mr. & Mrs. Carl Bernard Apfel *Capt. Eugene K. & Muriel M. Auerbach Mr. & Mrs. Sam Bamieh *Dr. & Mrs. William J. Barrison, Jr. *Lillian C. Batchelor Lang Baumgarten Alfreda Blagaich-Smith John E. Blair Mrs. Michele R. Bowman Mr. & Mrs. William M. Boyer Charles W. Brand Marty B. Bruder In loving memory of Mom Lillian M. Bruder *Mildred G. Burrows *Willard C. Butcher M. Louise Cason, MD *Mrs. Phyllis W. Celestino Mr. & Mrs. Arnold Cohen Ms. Edith J. Cohen *Mr. & Mrs. William H. Cochrane Cecile L. & *Norman E. Demers Mrs. Otto E. Dreikorn Mr. & Mrs. Thomas Duke Dr. William W. East *Mr. Eric Feiler *Mr. & Mrs. David Fenton The Fewell Family *Neil & Celia Finn Mr. & Mrs. Leo Fleur Glenn H. Friedt, Jr. Mrs. Bernard D. Glaser Mr. & *Mrs. Jack Glass Barbara U. Greene *Myron & *Gladys Greentree Mr. & Mrs. Jack Grossett *Jane & *Gene Guttman Harold & Josephine Hadley *Herman Haimovici, M.D. Sue H. Halpern Doris Hart *Mr. & Mrs. Abraham Hases Mr. & Mrs. C. Earl Haymond



Lillian Urshansky-Light

LIGHT AND SERVICE

Lillian Urshansky-Light's life was about service. In 1943, at the age of 21, she enlisted in the Women's Army Corps (WACs) because she did not have brothers to join the military and fight in World War II. The following year, she crossed the Pacific Ocean in a troop ship and was one of the first ten WACs to land on Leyte Island in the Philippines, where she served under General Douglas MacArthur. When the war was over, she returned to her native New York, graduated from Columbia University,

worked for the Brooklyn District Attorney, married, and became a public high school teacher, finding great satisfaction in enriching the lives of her students. She retired to Florida, and passed away at the age of 90. Lillian's service to her country was always important, and she helped fund the Women in Military Service for America Memorial at Arlington National Cemetery. Lillian designated a portion of her estate to support vision research at Bascom Palmer. In recognition of her generosity, the cornea waiting area at Bascom Palmer in Miami will be named in her honor.

*Mickey Hayes *Elizabeth T. Heim & *Margaret L. Rigby Memorial Fund Mr. & Mrs. John Henry Ms. Virginia Hewitt *Audrey M. Hickman Mr. & Mrs. Maxwell H. Honsinger Mr. & Mrs. William Humcke *Mr. & Mrs. David Jacobson *Bill E. Johnson Christine Johnson In honor of Dr. Benjamin M. Kaufman Ms. Laurel Kaufman *Thomas N. & Patricia R. Kearns Mr. & Mrs. Henry Kessler Ruth & Arthur Kleindienst Mr. & *Mrs. Marvin Krantz *Joseph Kubacka Sr. *Mr. & Mrs. Richard L. Larimore Henri & Flore Lesieur Foundation Mrs. William Levine Herman & *Millicent Levinson *Dr. & Mrs. Warren Lindau Mr. & Mrs. Joseph Lipps Bessie Jackson Lunn

Mr. & *Mrs. William Maurer Lorraine T. Meyer Gordon R. Miller, M.D. H. Jack & Evelyn B. Miller *Carleton & Ruth H. Mitchell David & Mary Moliver *Mr. & Mrs. Delos G. Morton Mrs. Mildred B. Mount Linton F. Murdock Frederic S. & Christine B. Nusbaum *Annette Paris Theodore & Genevieve Pelikan Mrs. Joseph A. Pesenti Mrs. Geraldine E. Phipps Mr. Romeo Pompilio *Lillian Redlich Fred A. Reisman *Adolph & *Ella Rosenthal *Eliza Phillips Ruden *Dr. & Mrs. Irving Rutkin Beatrice & *William Sahm Barbara & Herbert E. Saks *Helen Scrimgeour Mr. & Mrs. Joseph M. Shore Mr. Barton Sklansky Eunice Sloan

*Ambassador & Mrs. David S. Smith Drs. *David & Maureen Smith *George B. Smith Mrs. Jean G. Smith **Charles Springer** Mr. & Mrs. Harry Sugarman William J. Thode III *John R. & Anita Timmel Kenneth Trumbull *Heather E. Traendly Vickie Dodds & Bud Urban *Lillian Urshansky-Light *Elsie & *Tolly Vinik Dr. Wilson K. Wallace *Charles H. & Elsie C. Warwick, III **Caroline Weiss** *Lena Wershaw Richard G. West Mr. & Mrs. T. Jack White Mr. Edward Wilcox Ms. Sally E. Winkler Mr. & Mrs. Stanley Winter Mr. & Mrs. Fred Zorovich

WE INVITE YOU

Palm Beach Medical Forum & Luncheon

January 16, 2015

The Mar-a-Lago Club Palm Beach, Florida

Fruema Klorfein, Chairman

PRESENTATIONS

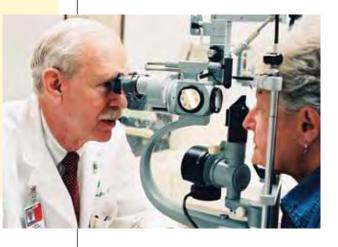
Future of Glaucoma Therapy David S. Greenfield, M.D.

Advances in Treatment of Macular Degeneration Jorge Fortun, M.D.

Advanced Cataract Surgery and Laser Vision Correction Terrence P. O'Brien, M.D.

Partners: Bascom Palmer and **Miami Lighthouse**

Bascom Palmer faculty members, residents and fellows along with the Miami Lighthouse Board of Directors gathered in late summer at the Miami Lighthouse for the Blind and Visually Impaired. Guests toured the facility learning about the variety of vision rehabilitation programs and services that are provided by the Lighthouse's Low Vision Center, including eye examinations and on-site and in-home services. Bascom Palmer chairman, Eduardo C. Alfonso, M.D., welcomed guests with Virginia Jacko,



Miami Lighthouse President & CEO. Retinal specialist, Harry W. Flynn, Jr., M.D., presented the keynote lecture which illustrated the rich history of Bascom Palmer Eye Institute and the Miami Lighthouse. The Institute's namesake, Dr. Bascom Headon Palmer was the chairman of the Miami Lighthouse Board of Directors from 1947 to 1952.

Dr. Harry Flynn



Curso 2014

Bascom Palmer celebrated its 36th Annual Inter-American Course in Clinical Ophthalmology (CURSO) at the Trump National Doral Miami. The course was the largest in its history with 745 ophthalmologists from 35 countries in Latin America and the Caribbean in attendance. The legendary TV show host Mario Kreutzberger "Don Francisco" delivered a video presentation focused on the importance of colleagues from different

countries working together to exchange ideas and share

knowledge in the global effort to prevent and cure blindness.

A highlight of this year's conference was the third annual Francisco E. Fantes M.D. Distinguished Lecture. Delivered by Brazilian ophthalmologist, Dr. Remo Susanna, Jr., the lecture is named in honor of Fantes, a beloved Bascom Palmer professor of clinical ophthalmology, who passed away in 2012. A native of Venezuela, Fantes was a long-time co-director of CURSO. A dedicated physician and educator, he trained hundreds of Latin American physicians so they could treat their own patients in their native countries.



Ari Rifkin, Lois Pope and Hermé de Wyman Miro





Christy and Earl Powell

Walter and Helen Ross



Nearly 250 friends and supporters of Bascom Palmer gathered last spring, to celebrate the 33rd annual "Evening of Vision" gala held at the exquisite Breakers Hotel in Palm Beach. Lois Pope and Ari Rifkin were co-chairs of the "Eyes on Nature" themed event.

The gala corporate sponsor was Elizabeth Arden. Grand gala patrons were The Rhoda and David Chase Family Foundation and Mr. & Mrs. Earl W. Powell. Patrons included Howard & Michele Kessler, The McNulty Family Charitable Foundation, Lois Pope, Ari Rifkin, and Walter & Helen Ross. Society patrons included: Mr. & Mrs. John Castle, Mrs. Hermé de Wyman Miro, Mr. & Mrs. Alfonso Fanjul, Mrs. Tova Leidesdorf, Mr. & Mrs. Milton Maltz, Mr. Irvin Saltzman, and Stearns, Weaver, Miller, Alhadeff & Sitterson.

All gala proceeds support patient care and vision research at Bascom Palmer.

Evening of Vision Gala

March 7, 2015

The Mar-a-Lago Club Palm Beach, Florida

Gala Chairs Alfonso & Raysa Fanjul

Honorary Chairs Lois Pope, Ari Rifkin

International Honorary C Herméde Wyman Miro

Inaugural Legacy Chairs Carl & Iris Apfel

For more information or to purchase tickets, please contact the development office in Palm Beach Gardens at 561-515-1527



Alfonso and Raysa Fanjul with Molly and Dr. Eduardo Alfonso

Watch Us Grow

Bascom Palmer Eye Institute at Naples is growing. Conveniently located near I-75, the new eye center will be close to the downtown business district at the intersection of US-41 and Cypress Woods Drive.


March 2013





BUILDING THE FUTURE

The building's architectural design was inspired by the spirit of optic science, with an emphasis on transparency and natural light. Construction of the \$15 million, 20,000-square-foot, state-of-the-art center is scheduled for completion in June 2015.





To follow progress on the site, watch the live webcam at www.bascompalmer.org/ locations/bascom-palmer-naples.

Opening June 2015

A PERFECT 11



Bascom Palmer Ranked #1 in the U.S. for the Eleventh Year in a Row

Seeing is believing. For 50 years, the most important innovations in ophthalmology have come from one place – Bascom Palmer Eye Institute at the University of Miami Miller School of Medicine. Which is why, in an annual survey conducted by U.S.News & World Report, Bascom Palmer was once again ranked #1 in ophthalmology in the nation by board-certified ophthalmologists around the U.S., as well as being named the #1 hospital in the Miami-Fort Lauderdale metropolitan area. To us, there's no greater testament to our talented doctors, researchers, educators and dedicated staff. To learn more, call Bascom Palmer at 1.800.329.7000.



Miami • Palm Beach Gardens • Naples • Plantation bascompalmer.org



Non-Profit Org. U.S. Postage PAID Miami, Florida Permiot No.438

Bascom Palmer Eye Institute Anne Bates Leach Eye Hospital Miami

900 NW 17th Street Miami, Florida 33136 305-326-6000 Toll free in USA 800-329-7000

Palm Beach Gardens 7101 Fairway Drive Palm Beach Gardens, Florida 33418 561-515-1500

 Naples

 311 9th Street North

 Naples, Florida 34102

 239-659-3937

Plantation 8100 SW 10th Street Plantation, Florida 33324 954-465-2700

24-Hour Emergency 305-326-6170

Patient Appointments 305-243-2020 Toll free in USA 888-845-0002



New Options for Cataract Surgery page 2

bascompalmer.org